

Working Papers W-57

# The Third Round of the Euro Area Enlargement: Are the Candidates Ready?

Milan Deskar-Škrbić, Karlo Kotarac, Davor Kunovac

Zagreb, July 2019



#### WORKING PAPERS W-57

#### PUBLISHER

Croatian National Bank Publishing Department Trg hrvatskih velikana 3, 10000 Zagreb Phone: +385 1 45 64 555 Contact phone: +385 1 45 65 006 Fax: +385 1 45 64 687

#### WEBSITE

www.hnb.hr

#### EDITOR-IN-CHIEF

Ljubinko Jankov

#### EDITORIAL BOARD


Vedran Šošić Gordi Sušić Davor Kunovac Tomislav Ridzak Evan Kraft Maroje Lang Ante Žigman

#### EDITOR

Romana Sinković

The views expressed in this paper are not necessarily the views of the Croatian National Bank. Those using data from this publication are requested to cite the source. Any additional corrections that might be required will be made in the website version.

#### ISSN 1334-0131 (online)



CROATIAN NATIONAL BANK

WORKING PAPERS W-57

The Third Round of the Euro Area Enlargement: Are the Candidates Ready?

Milan Deskar-Škrbić, Karlo Kotarac, Davor Kunovac

Zagreb, July 2019

# The Third Round of the Euro Area Enlargement: Are the Candidates Ready? \*

Milan Deskar-Škrbić, Karlo Kotarac, Davor Kunovac

Modelling Department, Croatian National Bank

July 1, 2019

#### Abstract

In this paper, we study the readiness of Bulgaria, Croatia and Romania to adopt the common monetary policy of the ECB in the context of the third round of euro area enlargement. Following the later stages of the optimal currency area (OCA) theory we focus on the coherence of economic shocks between candidate countries and the euro area and analyse the relevance of euro area shocks for key macroeconomic variables in these countries. Our results, based on a novel empirical approach, show that the overall importance of those shocks that are relevant for the ECB is fairly similar in candidate countries and the euro area. The cost of joining the euro area should, therefore, not be pronounced, at least from the aspect of the adoption of the common counter-cyclical monetary policy. This conclusion holds for all three candidates, despite important differences in monetary and exchange rate regimes.

JEL classification: E32, E52, F45

Keywords: euro area enlargement, economic shocks, BVAR, common monetary pol-

icy, Mundellian trilemma

<sup>\*</sup>Authors want to thank Ljubinko Jankov, Alan Bobetko, Marina Kunovac, Maja Bukovšak, Enes Đozović, Nina Pavić, Ozana Nadoveza Jelić, Katarina Ott, Jan Bruha and Martin Feldkircher for useful comments and suggestions. Also, authors want to thank participants of the Economic workshop in Croatian National Bank, participants of the 13th International Conference "Challenges of Europe" and participants of the 25th Dubrovnik Economic Conference for additional useful comments and suggestions.

## 1 Introduction

Euro area enlargement is an ongoing process. After the first eleven countries adopted the euro in 1999 and Greece joined the euro area in 2001, the second round of enlargement started with Slovenia in 2007 and ended with the euro adoption in Lithuania in 2015. Today, the euro area comprises nineteen countries, with more than 340 million people and contributes around sixteen percent to total world output.

On the twentieth anniversary of the euro, EU officials intensified discussion on the third round of the enlargement as Bulgaria, Croatia and Romania started preparations to join the Exchange Rate Mechanism (ERM II) and the euro area in the near future. The ERM II is sometimes referred to as a euro waiting room, in which candidate countries have to prove their ability to maintain macroeconomic and fiscal stability for at least two years prior to joining the euro area. Croatia adopted the Strategy for euro adoption in 2017 (Eurostrategy, 2017), Bulgaria sent a letter on ERM II participation in 2018 and Romanian officials set the date for euro area membership in 2024 and organised a commission for euro adoption. The three candidates, all small open economies<sup>1</sup>, have thus clearly expressed their willingness to join the euro area. On the other hand, there is a lack of more formal evidence in the literature on their (in)ability smoothly to adopt the common currency and monetary policy of the European Central Bank (ECB).

The aim of this paper is, therefore, twofold. First, to provide a broader analytical background to the discussion on the third round of euro area enlargement in general. Second, to address the readiness of the three candidate countries to adopt the euro and common monetary policy of the ECB. Here, we focus on the key aspect of euro area enlargement for the candidate countries and study the potential costs of the loss of monetary sovereignty in these countries. More precisely, we are interested in whether the common countercyclical monetary policy of the ECB is likely to be suitable for these countries once they join the monetary union. This question is even more interesting as these countries are small

<sup>&</sup>lt;sup>1</sup>Stylised facts on these economies are discussed in Appendix A.

open economies with free capital flows and they all have different exchange rate regimes. According to the IMF classification, Bulgaria operates under the regime of currency board (EUR), Croatia implements a stabilized arrangement with an exchange rate anchor (EUR) and Romania pursues an inflation targeting strategy, with a (managed) floating exchange rate (EUR).

In order to study the readiness of the three economies to adopt the common monetary policy of the euro area, we focus on the coherence of economic shocks between the euro area and the euro candidate countries and, therefore, build on the literature on the optimum currency area (OCA) theory. The similarity of shocks, and policy responses to these shocks, is almost a catch-all OCA property, or meta-property, capturing the interaction between several other properties characterizing an optimal currency area, such as business cycle synchronization, similarity of economic structure or flexibility and movement of factors of production (Mongelli, 2000). For that reason we investigate the importance of those shocks that are relevant for the ECB's monetary policy decisions ("ECB - relevant shocks") to macroeconomic developments in the euro candidate countries.

Common monetary policy is suitable for all members in a monetary union only if economic shocks and their macroeconomic effects in both joining and participating countries are sufficiently similar. In other words, those shocks that dominantly drive the business cycles in participating countries should also play an important role in economic developments in the candidate countries. The counter-cyclical monetary policy of the ECB would then successfully smooth out their business cycles. In that case, the loss of an independent monetary policy should not cause any significant costs, at least from the aspect of the appropriate counter-cyclical monetary policy. However, the costs related to giving up an autonomous monetary policy may well depend on the exchange rate regime. This paper thus formally addresses four main questions:

1. Do standard economic shocks affecting the euro area have similar effects on the three candidate countries?

- 2. How important are shocks relevant for ECB policy-making process for the three candidate countries?
- 3. Do monetary policy shocks of the ECB have the expected counter-cyclical effects on the euro candidate countries?
- 4. Does the exchange rate regime matter for the transmission of euro area shocks to the candidate countries?

To address these questions we rely on a structural Bayesian VAR (BVAR) model. Several domestic and euro area structural shocks are identified by imposing a large number of rather uncontroversial short run and long run sign and zero restrictions. Such a model, if sufficiently rich, is suitable to assess the relative importance of domestic and euro area shocks for the candidate countries and therefore to address the readiness of these countries to adopt the common monetary policy of the ECB.

The main finding of our paper is that euro area (rather than country-specific) shocks play a dominant role in the fluctuations of output and consumer inflation in Bulgaria, Croatia and Romania. Such results indicate that the common monetary policy could be suitable for these countries once they adopt the euro. However there are some differences among the three countries. The contribution of common shocks to GDP and inflation is stronger and more similar to the euro area in Bulgaria and Croatia than in Romania. This can, at least partially, be attributed to the fact that Romania is the only country among the three that operates under a floating exchange rate regime. However, the contribution of euro area shocks to developments of macroeconomic variables in Romania is far from negligible, suggesting that the cost of the loss of monetary sovereignty could be less pronounced than the standard Mundellian trilemma theory suggests. Regarding the macroeconomic effects of the ECB policy shock, our results show that the effects of monetary policy shocks in Bulgaria, Croatia and Romania are similar to those in the euro area, which additionally supports the view that the common monetary policy can be suitable for these countries. Finally, although the main focus of our paper is clearly on the three candidate countries, in order to position our results in a broader context we compare their similarities with the euro area to those of the other non-euro area EU members - Czechia, Denmark, Hungary, Poland, Sweden and the UK. Our results support the view that all the countries under analysis share a large amount of common shocks with the euro area. The contribution of common shocks to the developments of both GDP and inflation is however less pronounced in those with floating exchange rate regimes, which supports the view that floating exchange rates can act as shock absorbers in most of these countries (Farant and Peersman, 2006; Artis and Ehrmann, 2006; Audzei and Bradzik, 2018).

This paper contributes to related literature along several directions. Most importantly, this is the first in-depth analysis of the readiness of the three candidate countries to adopt the common ECB monetary policy in the context of the third round of euro area enlargement. Secondly, instead of only comparing the correlations of shocks (as in e.g. Bayoumi and Eichengreen 1992, 1993 and 1994) or considering the relative importance of the euro area shocks for candidate countries (e.g. Mackowiak, 2006; Peersman 2011; Hanclova, 2012) we propose a methodology based on historical decomposition to directly compare the overall importance of shocks relevant for ECB policy decisions for macroeconomic variables in the candidate countries and the euro area. Focusing on the results of historical decomposition, and not only the correlation of structural shocks, we take into account the importance of the transmission mechanisms of structural shocks to the economy. Regarding our identification scheme, in contrast to related literature, it is purposely rather loose - we impose no restrictions onto how domestic variables react to euro area shocks. Such a modelling decision to let the data speak freely makes these estimates less dependent on the imposed restrictions and thus clearly more reliable. Finally, we also analyse whether differences in the relevance of external shocks for non-euro EU economies can be explained by their exchange rate regimes thus contributing to the literature on the role of exchange rates as shock absorbers or shock propagators. However, our approach is different from the standard strategy of Clarida and Gali (1994) who study the main sources of variation in exchange rates. For each country we first estimate the relative importance of foreign shocks for domestic macroeconomic developments and then look at how these statistics differ across countries with different exchange rate regimes and with various degrees of exchange rate volatility. Thus, we contribute to the literature focusing on the relation between transmission of external shocks and exchange rate regimes (e.g. Canova, 2005; Iossifov and Podpiera, 2012).

## 2 OCA theory, external shocks and exchange rate regimes

The aim of this section is to position our research questions in the broader context of international macroeconomics and explain our choice of the methodology with which to address these questions.

Following the literature in the later stages of OCA theory (e.g. Bayoumi and Einhengreen 1992, 1993, 1994; Frankel and Rose 1997, Mongelli 2002), in this paper we emphasize the importance of the coherence of economic shocks in the context of the loss of the autonomous monetary policy as the most important cost of euro adoption for joining countries (Eudey 1998). OCA theory postulates that this cost should not be pronounced provided economic shocks within the monetary union are sufficiently coherent. This is because the coherence of economic shocks can be seen as a "catch-all" property of OCA (Mongelli, 2002) as it captures the interaction between several OCA properties, such as business cycle synchronisation, mobility of factors of production, similarity of economic structures and so on. Thus, coherence of economic shocks suggests that common monetary policy could be suitable for all countries in the monetary union. In addition, OCA theory posits that the cost of losing monetary policy autonomy is low for those countries in which economic activity is mostly driven by the same shocks driving economic developments in the monetary union. For example, if a euro candidate country is predominantly affected by the same economic shocks as the euro area and if these shocks affect the two economies in a similar fashion, the common monetary policy can then be adequate for all countries. On the other hand, if economic activity in a joining country is predominantly driven by some country-specific shocks, a common monetary policy could be less effective or even counter-productive.

To take these considerations into account we need to be able to isolate domestic (idiosyncratic) shocks from those generated abroad (in a monetary union or globally). Those external shocks are of special interest for this analysis - these are the shocks that the ECB generally reacts to and calibrates its monetary policy accordingly, i.e. ECB - relevant shocks. We rely on a structural BVAR to study the importance of these shocks for the three candidate countries. First, we study how these shocks affect the candidate countries. If they are also important for their economies we may label them as "common shocks". Once we have the common shocks identified, we compare the overall importance of these shocks for candidate countries to that for the euro area. If the same economic shocks drive both economies in a similar way, we conclude that common monetary policy could be suitable for both countries, just as OCA theory suggests.

By focusing on the relevance of external shocks we also complement the literature that investigates the role of external shocks for economic dynamics in small open European economies, still outside the euro area. Results in this strand of literature mostly suggest that euro area shocks play important roles in economic activity in countries like Czechia, Hungary, Poland and Slovakia (Mackowiak, 2006; Horváth and Rusnák, 2009; Hanclova, 2012) and that the cost of euro adoption would not be pronounced in these countries (Mackowiak, 2006). In this paper we join this discussion but take a step further by asking whether differences in the contribution of external shocks to domestic economies among non-euro area countries can be explained by their different exchange rate regimes.

This leads us to the old debate on the characteristics of fixed vs flexible exchange rate regimes (McKinnon 1963; Giersch 1973; Ishiyama 1975). This literature views fixed exchange rates as direct propagators of external shocks to small open economies, while flexible exchange rates can serve as shock absorbers. The standard approach to the examination of the characteristics of exchange rates as shock absorbers or shock propagators is based on structural decomposition of exchange rate developments on contributions of real shocks and nominal shocks (Clarida and Gali, 1994; for CEE Audzei and Bradzik, 2018). Although our model allows us to follow this strand of literature, in this paper we take a different approach and compare the contributions of common shocks in Bulgaria and Croatia to those in Romania and study whether the contribution of common shocks is more pronounced in the former countries (a pegger and a quasi-pegger) than in the latter (a floater). To give more rigor to our conclusions we expand the analysis to some other non-euro area peggers (Denmark) and floaters (Czechia, Hungary, Poland, Sweden and the UK) and analyse whether there is a link between variability of the nominal exchange rate and contribution of common shocks to GDP and inflation. For example, Iossifov and Podpiera (2012) showed that spillovers of euro area inflation are more pronounced in non-euro area countries with more rigid exchange rate regimes.

This literature is also closely related to the Mundellian trilemma that posits that choice of floating exchange rate regime, under free capital flows, allows the country to run an autonomous monetary policy (Obstfeld, Shambaugh and Taylor 2005). However, this proposition can be misleading if external shocks play an important role in the economy of the floater. As Gosczek and Mycielska (2019) put it, full monetary policy autonomy in countries with floating regimes can be limited by exogenous factors, primarily global interest rates (the fear-of-float argument) or by endogenous factors, such as strong trade and financial integration and business cycle synchronization, which amplify the importance of external shocks in small open economies. Thus we interpret our results through the lenses of this challenging view for the Mundellian trilemma on a global level (Aizenman, Chinn and Ito, 2016; Rey 2016) and European level (Gosczek and Mycielska, 2019).

Finally, after the analysis of the overall contribution of external shocks to GDP and inflation in candidate countries, we also focus on the macroeconomic effects of one particularly interesting shock for our analysis - ECB monetary policy shock. Thus, in this sense we also follow growing literature on the international transmission of the ECB monetary policy shocks that points to notable spillovers of monetary policy shocks from the euro area to non-euro area economies (e.g. Feldkircher, 2015; Potjagailo 2017 and Colabella 2019).

# 3 Methodology

In this section we briefly introduce the structural VAR we rely on throughout the analysis. We also discuss the short run and long run sign and zero restrictions we impose in order to identify structural shocks.

#### 3.1 Model - Structural BVAR for a small open economy

#### 3.1.1 Basic facts on Structural VARs

General SVAR with k lags we use can be written in usual form:

$$A_0 y_t = \mu + A_1 y_{t-1} + \ldots + A_k y_{t-k} + \varepsilon_t, \qquad t = 1, \ldots, T.$$
(1)

where  $y_t$  is an  $n \times 1$  vector of observed variables, the  $A_j$  are fixed  $n \times n$  coefficient matrices with invertible  $A_0$ ,  $\mu$  is  $n \times 1$  fixed vector and  $\varepsilon_t$  are structural economic shocks with zero mean and covariance matrix  $I_n$ . Reduced form VAR model is obtained from (1) by pre multiplying the equation by  $(A_0)^{-1}$ :

$$y_t = c + B_1 y_{t-1} + \ldots + B_k y_{t-k} + u_t, \qquad t = 1, \ldots, T,$$
(2)

where  $B_j = A_0^{-1} A_j$ ,  $c = A_0^{-1} \mu$  and  $u_t = A_0^{-1} \varepsilon_t$ .

Structural vector autoregression (SVAR) model is normally used to calculate the impulse response function:<sup>2</sup>

 $<sup>^{2}</sup>$ See Killian and Lütkepohl (2017) for more details about SVARs.

$$\Psi_h = \frac{\partial y_{t+h}}{\partial \varepsilon_t}, \qquad h = 0, 1, 2, \dots$$

where element  $\psi_{jk,h}$  represents average response of variable j to shock k after h periods. The *historical decomposition* in a SVAR decomposes each endogenous variable in a model into contribution of each identified shocks. The contribution of shock k to variable j at period t and can be calculated as:

$$y_{jt}^{k} = \sum_{h=0}^{t-1} \psi_{jk,h} \cdot \varepsilon_{k,t-h.}$$
(3)

#### 3.1.2 Block exogeneity assumption in a BVAR

A crucial assumption implemented in our VAR is that of block exogeneity - shocks originating in big economy (euro area) impact the small economy, but not the other way around.<sup>3</sup> Given the size of the euro area and the three candidate countries block exogeneity assumption seems plausible assumption for our application. To impose this restrictions let  $y_t^1$  be vector of external (big country) variables and  $y_t^2$  vector of domestic (small country) variables so  $y_t$  can be decomposed as  $y_t' = [y_t^{1\prime}, y_t^{2\prime}]$ .

In our applications, external block variables  $(y_t^1)$  are the same for all candidates and include: euro area GDP, euro area prices and measure of the ECB monetary policy stance. Monetary policy rate used is shadow rate constructed by Wu and Xia (2016) which corrects EONIA rate by taking into account unconventional monetary policy actions of the ECB. Variables included in domestic block  $(y_t^2)$  however depend on the exchange rate regime in the pertaining candidate countries which is discussed in the following section. Details on data used in our analysis can be found in Appendix B. VAR models used in our analysis are all specified in log differences and estimated at quarterly frequency on the period 2003Q1-2018Q2 using four lags. We experimented with several other number of lags which did not

<sup>&</sup>lt;sup>3</sup>Papers investigating the impact of foreign shocks to small open economies using these type of restrictions are, for example, Cushman and Zha (1997) and Krznar and Kunovac (2010), among many others.

change our results importantly.

Matrices  $A_j$  from (1) now must have block lower triangular form

$$A_{j} = \begin{bmatrix} A_{11}^{j} & 0\\ A_{21}^{j} & A_{22}^{j} \end{bmatrix}, \qquad j = 0, \dots, k,$$
(4)

and it can be shown that coefficients matrices  $B_j$  inherit this block exogeneity form so that

$$B_{j} = \begin{bmatrix} B_{11}^{j} & 0\\ B_{21}^{j} & B_{22}^{j} \end{bmatrix}, \qquad j = 1, \dots, k.$$
(5)

It is important to note that although (4) implies (5) the vice versa is not true. To get (4) from (5) we need additional assumptions on  $A_0$  or equivalently  $(A_0)^{-1}$  which is impulse response function at impact. We will impose restriction on  $(A_0)^{-1}$  by setting restrictions that shocks originating in small economy cannot affect big economy at t = 0. The second part of block exogeneity implementation is to shut down the impact of small economy shocks on the external variables beyond the impact (h = 1, 2, ...) by implementing (5). To explain this implementation we write (2) in form more convenient for Bayesian simulation of reduced form parameters

$$y_t = X_t'\beta + u_t,\tag{6}$$

where  $X'_t = I_n \otimes [1, y'_{t-1}, \dots, y'_{t-k}]$  and  $\beta = vec([cB_1 \dots B_k]')$ . We want to restrict elements of  $\beta$  that correspond to zero block in coefficient matrices (5). Within the Bayesian framework this can be achieved by assuming an appropriate prior distribution for restricted parameters. Usual choice of natural conjugate (Normal inverse Wishart) prior won't be suitable for this purpose as it assumes that the prior covariance of coefficients in any two equations are proportional to each other (see Koop and Korobilis 2010). However, Independent Normal inverse Wishart prior will serve the purpose because here prior beliefs for VAR coefficients and error covariance matrix are set independently:

$$\beta \sim N(\underline{\beta}, \underline{V}_{\beta}), \qquad \Omega \sim IW(\underline{M}, \underline{\gamma}).$$

Conditional posterior distributions  $p(\beta|y, \Omega)$  and  $p(\Omega|y, \beta)$  for this prior have the following form

$$|\beta|y, \Omega \sim N(\overline{\beta}, \overline{V}_{\beta}), \qquad \Omega|y, \beta \sim IW(\overline{M}, \overline{\gamma}),$$

where

$$\overline{V}_{\beta} = \left(\underline{V}_{\beta}^{-1} + \sum_{t=1}^{T} X_t \Omega^{-1} X_t'\right)^{-1}, \qquad \overline{\beta} = \overline{V}_{\beta} \left(\underline{V}_{\beta}^{-1} \underline{\beta} + \sum_{t=1}^{T} X_t \Omega^{-1} y_t\right)$$

and

$$\overline{\gamma} = T + \underline{\gamma}, \qquad \overline{M} = \underline{M} + \sum_{t=1}^{T} (y_t - X'_t \beta) (y_t - X'_t \beta)'$$

A sample from the posterior of the reduced form parameters and residual covariance matrix is drawn by using a Gibbs sampler.

Now, to implement (5) we can assume zero mean priors with extremely small variance for all the small country parameters in every equation for the big country block, i.e. if we want to restrict *j*-th element of  $\beta$  we can set  $(\underline{\beta})_j = 0$  and  $(\underline{V}_{\beta})_{jj} = \varepsilon$  where  $\varepsilon$  is some small positive number (e.g.  $\varepsilon = 10^{-9}$ ). This will put a dominant weight to the (zero mean) prior parameters when calculating posteriors. In this way sample information is largely ignored as the posteriors of these coefficients will be predominantly influenced by the prior. Other elements of  $\underline{\beta}$  and  $\underline{V}_{\beta}$  are set to shrink posterior parameters in spirit of Minnesota prior (see for example Robertson and Tallman 1999). Shrinking hyperparameters of Minnesota prior are set to  $\lambda_1 = 100$ ,  $\lambda_2 = 100$ ,  $\lambda_3 = 2$  and  $\lambda_4 = 10^4$ , which suggests that we use loose priors.

#### 3.1.3 Set-identification of structural shocks

At each step of our Gibbs sampler, given a draw of reduced form parameters, we recover a set of structural models satisfying the sign and zero restrictions imposed. The sign and zero restrictions are imposed directly onto the impulse response function by using a procedure proposed by Arias et al. (2014.). This algorithm may be efficiently implemented in our application where both the block exogeneity assumption and standard sign restrictions are to be imposed. Arias et al (2018) also propose the updated version of the algorithm, but now fully specified under a normal inverse Wishart prior only. As such, it cannot be adjusted easily to accommodate the block exogeneity assumption - a feature of the highest importance when modelling interactions between a small open economy and the rest of the world. For that reason we rely on the procedure proposed by Arias et al. (2014.) instead. In order to test whether the choice of the algorithm version (Arias et al. (2014.) or Arias et al (2018)) affects our results we ran several specifications, without block exogeneity assumption, and compared the output from the two specifications. The results would always be almost identical, suggesting that the choice of the algorithm is not of great importance in this case.<sup>4</sup>

## 4 Identification with sign and zero restrictions

Structural shocks are identified by imposing a number of sign and zero restrictions on the impulse response function in the short run and the long run. Identification strategy is largely based on the mainstream macroeconomic theory and the recent related literature (see for example Forbes et al. 2018, Bobeica and Jarocinski 2017 and Comunale and Kunovac 2017). Each shock belongs to one of the two main groups: external or domestic (country specific) shocks. External shocks by definition (i.e. imposed restrictions) affect the euro area. They may originate either in the euro area or globally (oil supply or global

<sup>&</sup>lt;sup>4</sup>These are available upon request.

demand for example). For our purpose it is important only that these shocks affect the euro area and are thus relevant for the ECB - we label them jointly euro area shocks. On the other hand, domestic shocks are country specific and are identified by imposing block exogeneity restrictions together with sign and zero restrictions. We impose no restrictions on how domestic variables react to euro area shocks and thus let the *data speak freely* in that regard. If, however, domestic variables do react to external shocks in a way similar to the those of the euro area we may also correctly label the external shocks common shocks.

Identified euro area shocks are labelled the *aggregate demand*, *aggregate supply* and *monetary policy* shocks. In the short run, an expansionary aggregate demand shock increases both economic activity and prices in the euro area. Monetary policy then acts counter-cyclically and raises the policy rate. In contrast, an aggregate supply shock has the opposite effect on economic activity and prices in euro area - it raises GDP and lowers consumer inflation, while there reaction of monetary policy here is left unrestricted. Finally, an expansionary monetary policy shock increases both economic activity and inflation. As for the long run restrictions, we assume that aggregate demand and monetary policy shocks do not affect GDP in the long run.

For each of the three candidate countries we also identify several domestic shocks, depending on the monetary and exchange rate regime in these countries. Specifications for Croatia and Romania, in contrast to Bulgaria, which operates under a currency board regime, include the exchange rate  $^5$  of the domestic currency vis-a-vis euro. Also, Romania, in contrast to the other two candidate countries, uses reference rate as a key monetary policy instrument and the corresponding VAR thus includes domestic interest rate. For all countries of interest (Bulgaria, Croatia and Romania) we identify short run domestic aggregate supply and domestic aggregate demand shocks in similar fashion as for the euro area: correlation of economic activity and prices is positive in the case of demand shock,

<sup>&</sup>lt;sup>5</sup>Appreciation of domestic currency is represented as decrease of exchange rate level.

Short run												
k	Shocks/Variables	$GDP_{EA}$	$HICP_{EA}$	$MP_{EA}$	$GDP_D$	$HICP_D$	$ER_D$	$MP_D$				
	External shocks											
1	Demand	+	+	+	?	?	?	?				
2	Supply	+	_	?	?	?	?	?				
3	Monetary policy	+	+	_	?	?	?	?				
	Domestic shocks (BG)											
4	Demand	0	0	0	+	+						
5	Supply	0	0	0	+	_						
	Domestic shocks (HR)											
4	Demand	0	0	0	+	+	?					
5	Supply	0	0	0	+	_	?					
6	Exchange rate	0	0	0	?	+	+					
	Domestic shocks (RO)											
4	Demand	0	0	0	+	+	?	+				
5	Supply	0	0	0	+	—	?	?				
6	Exchange rate	0	0	0	?	+	+	+				
7	Monetary policy	0	0	0	+	+	+	—				
			Long run									
k	Shocks/Variables	$GDP_{EA}$	$HICP_{EA}$	$MP_{EA}$	$GDP_D$	$HICP_D$	$ER_D$	$MP_D$				
	External shocks											
1	Demand	0	?	?	?	?	?	?				
2	Supply	?	?	?	?	?	?	?				
3	Monetary policy	0	?	?	?	?	?	?				
	Domestic shocks (BG)											
4	Demand	?	?	?	0	?						
5	Supply	?	?	?	?	?						
	Domestic shocks (HR)											
4	Demand	?	?	?	0	?	?					
5	Supply	?	?	?	?	?	?					
6	Exchange rate	?	?	?	0	?	?					
	Domestic shocks (RO)											
4	Demand	?	?	?	0	?	?	?				
5	Supply	?	?	?	?	?	?	?				
6	Exchange rate	?	?	?	0	?	?	?				
7	Monetary policy	?	?	?	0	?	?	?				

Table 1: Restrictions for identification of structural shocks

Note: (+) = positive reaction; (-) = negative reaction; (0) = no reaction; (?) = reaction not restricted. All shocks are normalized as expansionary. All restrictions are set at impact. k refers to ordering of shocks in VAR models. Details about variables definition are given in table in the Appendix B. and negative in the case of supply shock. Regarding demand shock, we assume that this shock increases interest rate for Romania as a counter-cyclical reaction of monetary policy. For Croatia and Romania we also identify *exchange rate* shock - exogenous depreciation of domestic currency raises domestic inflation (pass-through effect) in both countries and interest rate in Romania only. We do not impose any restrictions on the effects of domestic demand shocks on exchange rate as the literature related to these effects is inconclusive. <sup>6</sup>. Finally, for Romania we identify a domestic *monetary policy* shock similar to that in the euro area, additionally assuming that a lower domestic interest rate depreciates the domestic currency. A summary of our identification strategy is given in 1. As for the long run restrictions in the domestic block, we assume that aggregate demand (BG, HR, RO), exchange rate (HR, RO) and monetary policy (RO) shocks do not affect GDP in the long run.

# 4.1 Relative and overall importance of individual shocks based on historical decomposition

In this paper, importance of external shocks for domestic economies is quantified using several statistics based on the historical decomposition from the estimated VARs presented above. First, from historical decomposition (see (3), where  $y_{jt}^k$  represents contribution of shock k to variable j at period t, we define measure of the *relative importance* (in absolute terms) of some shock k to variable j at t as:

$$\widetilde{y_{jt}^k} = \frac{\left|y_{jt}^k\right|}{\sum_{l=1}^n \left|y_{jt}^l\right|}.$$
(7)

<sup>&</sup>lt;sup>6</sup>Rising domestic demand can lead to increase of money demand and thus appreciate domestic currency. On the other hand, stronger domestic demand can widen trade deficit, which puts depreciation pressures on domestic currency. With no restrictions on the effect of domestic demand on exchange rate it is hard to separate exchange rate shock from domestic demand shock (correlation between these shocks is pronounced). However, in our analysis we focus on the importance of external shocks and contribution of these shocks to developments of domestic macroeconomic variables is not affected by the structure of domestic shocks.

Now, our measure of the overall importance of external shocks (k = 1, 2, 3) for some domestic macroeconomic variable j at period t is the sum of contributions of these shocks:

$$\sum_{k=1}^{3} \widetilde{y_{jt}^k}.$$
(8)

Second, to measure the similarity of contributions of some shock to a domestic (j) and corresponding euro area (j') variable (economic activity or prices) we look at the difference:

$$\widetilde{y_{jt}^k} - \widetilde{y_{j't}^k}.$$
(9)

This measure takes the value of 0 if the contribution of the given shock in the euro area and the euro candidate country are identical, meaning that all values close to 0 indicate the pronounced similarity of these contributions.

## 5 Results

In this section we present and discuss the results from the estimated structural BVARs. First, we report the contributions of euro area shocks to GDP and inflation developments in the three candidate countries. After that we compare these contributions to those in the euro area. From these results, we discuss the adequacy of the common monetary policy for the euro candidate countries through the lenses of the OCA theory and discuss the differences among the countries through the prism of the Mundellian framework. Next, in the context of the international monetary policy transmission, we report how the ECB monetary policy shock affects macroeconomic variables in three candidate countries.

# 5.1 Relevance of common shocks for candidate countries and similarity with the euro area

Impulse responses of all models together with 68% posterior error bands are given in Appendix B (Figures 6 - 8). They broadly suggest that the three countries do react to euro area shocks in a manner similar to that of the euro area and, thus, we may label these shocks "common shocks".

#### 5.1.1 Overall contribution of common shocks to GDP and HICP

Figure 1 shows the *overall contribution* of common shocks (euro area AS, euro area AD and euro area monetary policy shock) to GDP (a) and consumer inflation (b) in the euro candidate countries <sup>7</sup> calculated with equation (8). These estimates of our overall importance measure point to common shocks as the dominant drivers of GDP and inflation developments in all three countries. Average contribution of common shocks to GDP is high and stands at around 70% in Bulgaria and Croatia and 60% in Romania. As for the HICP, share of common shocks is somewhat lower in all countries as CPI developments are determined by many idiosyncratic shocks such as VAT changes, administrative price changes etc. However, contributions are still pronounced as they contribute about 65% to HICP developments on average, in Bulgaria and Croatia, and 50% in Romania. In line with OCA theory, these results suggest that common monetary policy could be suitable for these countries once they join the euro area. Less pronounced contribution of common shocks in Romania could be, at least partially, attributed to different exchange rate regime, as discussed in the previous sections.

**Contributions of common shocks and exchange rate regimes** I In this section we are interested in potential differences in the contributions of external shocks in countries with fixed exchange rate regimes in comparison to countries which operate under floating

<sup>&</sup>lt;sup>7</sup>Historical decompositions of GDP and HICP for all countries and 68% posterior error bands for contributions are shown on Figure 9 and Figure 10 in Appendix C.

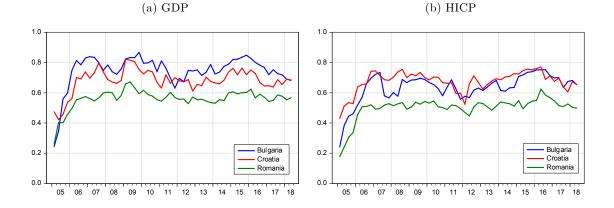


Figure 1: Contribution of common shocks to GDP and HICP in euro candidate countries

exchange rate regimes. Theoretically, one should expect the transmission of external shocks to be stronger in countries that use fixed exchange rate or currency board regimes (Canova, 2005) as exchange rate cannot act as an absorber of external shocks. To put our results in a broader international context we also calculate the contribution of common shocks to GDP and inflation in some other EU countries that employ inflation targeting, with floating exchange rates - Czechia, Hungary, Poland, Sweden and UK and one more pegger, Denmark. Our results show that contribution of common shocks to developments of both GDP and inflation is less pronounced in floaters. This is illustrated on the lower and upper left panel of Figure 2, with countries that operate under floating exchange rate regimes marked with red lines and countries that operate under (quasi) pegged regimes with blue lines. To get a more insightful view on this matter, on the upper and lower right panel of Figure 2 we present the relation between exchange rate volatility and the relevance of common shocks for GDP and HICP developments in these economies.<sup>8</sup>. The fitted line shows that countries with higher standard deviations of quarterly changes in exchange rate (red points) mostly tend to have less pronounced contributions of common shocks

 $<sup>^8 {\</sup>rm Slope}$  coefficients are statistically significant, with p-values standing at 0,06 for GDP and 0,004 for HICP.

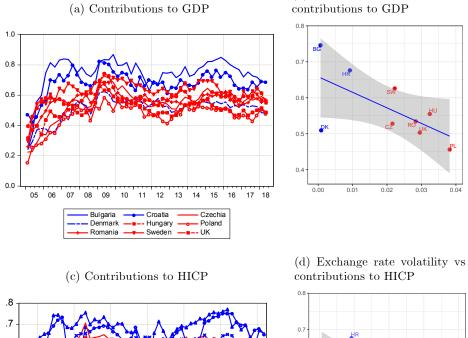
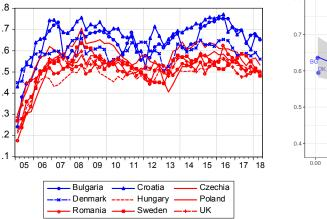
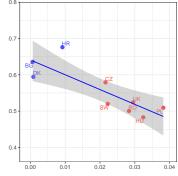


Figure 2: Contribution of common shocks to GDP in (quasi) peggers and floaters



(b) Exchange rate volatility vs



Note: Grey shaded area represents 95% error band for linear fit

to  $GDP^9$  and inflation. These conclusions are broadly consistent with views that floating exchange rates can be seen as shock absorbers in most of these countries (Audzei and Bradzik, 2018). However, we present the relation between exchange rate volatility and the relevance of common shocks for GDP and HICP developments in these economies. although the contribution of common shocks in new EU member state floaters, Poland, Hungary and Czechia, is somewhat less pronounced in comparison to their peers with more rigid exchange rate regimes, Bulgaria and Croatia, this contribution is far from negligible. These findings are in line with the related literature (Mackowiak, 2006; Horváth and Rusnák, 2009; Hanclova, 2012) and can also serve as a framework for the discussion on euro adoption in these countries. As Poland, Hungary and Czechia are obliged by their Treaties of Accession to the European Union to introduce the euro eventually this issue is relevant for policy makers despite the fact that the current political atmosphere in these countries is not pro-euro oriented. Increasing financial and trade integration of these countries with the euro area and ongoing euro area reforms could bring this question to the top of the policy agenda in the near future. Our results can be also interpreted in terms of global business (e.g. Kose, Otrok and Prasad 2012; Ductor and Leiva-Leon, 2016) and financial (Rey 2016) cycles synchronization literature, which suggests that in the era of globalization and financial internationalization common global economic and financial shocks strongly affect economic developments and economic policy decision making process in small open economies.

#### 5.1.2 Contribution of individual common shocks to GDP and HICP

Previously presented results on the overall contribution of common shocks to the developments of macroeconomic variables in euro candidate countries are rather informative.

<sup>&</sup>lt;sup>9</sup>The only outlier in the sample is GDP for Denmark, as contribution of euro area shocks in this pegger country is among the lowest in the group. This deviation can be explained by the fact that Denmark experienced volatile growth rates in the pre-crisis period (even with negative quarterly figures) and recorded a technical recession in 2017, due to some idiosyncratic one-offs (primarily some patent payments which increased volatility of the growth rate in first two quarters of the year and temporary bottlenecks in car sales due to changes in tax system in September)

		BG-EA		HR-EA		RO-EA	
	Shock	$\operatorname{mean}$	std. dev.	mean	std. dev.	$\mathrm{mean}$	std. dev.
GDP	EA AD	-0.05	0.08	-0.10	0.05	-0.11	0.07
	EA AS	-0.10	0.08	-0.10	0.06	-0.20	0.09
	EA MP	-0.10	0.07	-0.10	0.05	-0.11	0.07
HICP	EA AD	-0.13	0.07	-0.13	0.06	-0.21	0.09
	EA AS	-0.10	0.06	-0.05	0.05	-0.15	0.07
	EA MP	-0.14	0.05	-0.11	0.05	-0.11	0.05

Table 2: Mean and standard deviations of the difference of contributions of common shocksto GDP and HICP

However, in order to study the adequacy of common monetary policy in more detail we are also interested in the *comparison* between contribution of individual euro area shocks in euro candidate countries and the euro area. The reason for that is that the ECB will react only to those shocks with important effects on economic developments in the euro area as a whole. If the contribution of such shocks for a candidate country is very different from that for the euro area, the reaction of the common monetary policy to these shocks would not be adequate or could even be counter-productive for a small candidate country. For example, if the ECB reacts to the euro area AD shock it is important that the contribution of this shock for macroeconomic developments in the euro area and in the euro candidate is as similar as possible. If the contribution of this shock in the euro area is much larger than that in a candidate country then the direction and/or intensity of the ECB's reaction may not be adequate for that country. These contributions are, expectedly, more pronounced in the euro area but they seem to be quite similar across countries and over time (Figures 11 and 12 in Appendix B).

In order to compare the relevance of each shock in the euro area and the candidate countries, Table 2 presents the mean and dispersion of the *similarity of contributions of common shocks* to GDP and inflation (see (9)). When the mean is equal to zero, there is evidence suggesting that two contributions of that shock are, on average, identical in the euro area and a candidate country. A negative mean, on the other hand, indicates

that contributions of common shocks are, on average, higher in the euro area than in the candidate countries. Reported averages indicate that contributions of all shocks are, expectedly, more pronounced in the euro area in the case of both GDP and inflation. The contribution of common shocks to GDP is lower in the three countries compared to the euro area - in Bulgaria and Croatia it is (on average) lower by 10pp and in Romania by 15pp. The maximum difference is found in the case of the contribution of the common AS shock in Romania, standing at around 20pp. As for inflation, the differences are somewhat more pronounced, which is not surprising if we take into account various country-specific tax and administrative price changes that directly affect inflation dynamics in these countries. However, these differences are, in our view, still relatively modest. The contribution of common shocks to inflation is around 12pp lower in Bulgaria, 10pp in Croatia and 14pp in Romania than in the euro area. The maximum difference is again recorded in the case of Romania, where the average contribution of common AD shock is 21pp lower, on average, than in the euro area. More pronounced differences in contributions of common shocks in the case of Romania can also be interpreted in terms of its different exchange rate regime. In addition to average differences, we also report standard deviations which are in all cases below 0.10, which suggests that the dynamics of contributions of common shocks in the candidate countries and the euro area is quite similar. Figures 11 and 12 in Appendix B show that changes in contributions of common shocks to GDP and inflation over time in euro candidate countries and the euro area are synchronized. Thus, these results also suggest that common monetary policy could be suitable for all countries.

# 5.2 Effects of the ECB's monetary policy on macroeconomic variables in candidate countries

In previous sections we discussed the adequacy of common monetary policy by focusing on various aspects of the coherence of economic shocks. In this section we focus on the monetary policy and directly compare the effects of the ECB policy actions on the euro area and on the candidate countries.

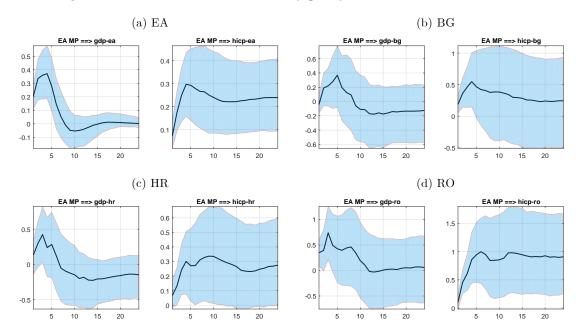


Figure 3: Effects of the ECB monetary policy shock on GDP and inflation

Note: Results are represented with point-wise median and 68% confidence bands.

Figure 3 shows the estimated impulse response functions, reflecting how expansionary ECB monetary policy shock affects the GDP and consumer inflation in the candidate countries and the euro area. Importantly, impulse responses indicate that the effect of this shock among countries is fairly similar and our results are broadly in line with related literature (e.g. Feldkircher, 2015; Potjagailo 2017 and Colabella 2019). The similarity of responses of GDP and inflation in the euro area and in the euro candidate countries reflects the strong role of the so-called trade channel in international monetary policy transmission (Potjagailo 2017; Iacoviello and Navarro 2018). An expansionary monetary policy shock has a positive short term effect on GDP in the euro area and in euro candidate countries, while this effect fades away and/or becomes statistically insignificant in the longer run. On the other hand, the effects of the ECB monetary policy shock on inflation in all countries are positive and

long-lasting. To give our conclusions more analytical rigor, we calculated differences of impulse responses to ECB monetary policy shock between the candidate countries and the euro area (Figure 14 in Appendix B). In most cases responses of GDP and inflation in candidate countries and the euro area are statistically not different. There are only two cases in which there are statistically significant differences in responses. Firstly, there is short lasting statistically significant difference in responses for GDP between Bulgaria and euro area. Secondly, the reaction of HICP in Romania to EA monetary policy shock is constantly significantly higher than the reaction of EA HICP, which can, at least partially, be explained by the fact that in the observed period Romania recorded the highest and most volatile inflation rates. Comparable reactions of macroeconomic variables to the ECB monetary policy shock indicate that common counter-cyclical policy could be effective in euro candidate economies, especially if we take into account *the endogeneity hypothesis* of the OCA theory (Frankel and Rose, 1998) suggesting that similarity of economic shocks and reactions to these shocks could become even more pronounced once the candidates join the euro area.

#### 5.3 Robustness of the results

In order to test the robustness of our main results on the importance of euro area shocks for the three candidate economies, we challenge our identification pattern. Having in mind that the historical decomposition exercise in a SVAR may depend heavily on a particular combination of restrictions imposed onto the impulse response function, we test whether varying the identification pattern influences our main conclusions. First, when distinguishing among shocks, the most challenging part was to distinguish between the aggregate demand and the monetary policy shock and, to some extent, also the exchange rate shock. The pattern of sign and zero restrictions needed for that purpose may overlap, making reliable identification of structural shocks a rather challenging task. For that purpose we tested several alternative patterns which would indeed slightly affect the relative importance of those shocks on candidate countries. However, this was largely irrelevant for our main conclusions on the overall importance of euro area shocks for the three candidates. Domestic shocks are distinguished from those originating abroad by imposing block exogeneity restrictions and the overall importance of the two groups of shocks would therefore remain largely unchanged when varying the identification pattern within each group of shocks (domestic or external). Similarly, instead of having a single foreign block we experimented with a model with distinct euro area and global blocks. However, although such a richer structure may help to explain the sources of shocks hitting the three candidate countries better, this has not changed our results importantly. For simplicity, but without important loss of generality, our final specification merged both euro area and global shocks into a single block.

### 6 Conclusion

Returning to the research questions posed at the beginning, the results of our empirical approach show that economic shocks hitting the euro area have similar effects on the three candidate countries. Our measure of similarity of contributions shows that differences in reactions to common shocks are rather small among the three countries, but somewhat more pronounced in Romania. At least partially, this can be explained by the fact that during the observed period Romania recorded significantly strong variations of the exchange rate compared to other two countries. This view was supported by comparison of the contributions of common shocks in Romania and other floaters in the EU - Czechia, Hungary, Poland, Sweden and UK with (quasi) peggers Denmark, Bulgaria and Croatia. This comparison showed that the share of common shocks in the former group of countries is smaller than that in the latter group. However, due to strong trade and financial linkages within the EU, the contribution of external shocks in floaters is far from negligible. The same therefore will hold true for Romania. For that reason, we expect that costs of giving up monetary sovereignty could be less pronounced than standard Mundellian trilemma suggests. As for the introduction of a more rigid exchange rate regime in Romania, current developments show that the Romanian National Bank is making an effort to keep the exchange rate relatively stable, which can probably be explained by the relatively high level of financial euroisation in the country (Copaciu, Nalban and Bulete, 2015) and the relatively pronounced exchange rate pass through effect (Stoian and Murarasu, 2015). Despite the evidence that the exchange rate in Romania absorbs part of the real shocks in the economy, the absorption capacity is limited by the structural characteristics of the economy. Regarding the other two countries, monetary policies in Bulgaria and Croatia are already fairly limited as they operate under a currency board (Bulgaria) and a managed float with a tight margin (Croatia) exchange rate regime. Regarding the adequacy of the ECB's policy for these countries, impulse responses from BVAR point to expected countercyclical effects in both euro area and euro candidate countries. These results also support the view that the costs of euro adoption, in terms of loss of an autonomous counter-cyclical monetary policy, should be relatively modest in all three countries, especially in Bulgaria and Croatia.

Finally, it is important to emphasize that there are various other costs of euro adoption, which are not addressed in this paper, such as price increase due to currency conversion, one-off conversion costs and one-off costs arising from the participation in the Eurosystem as well as the costs of participation in the provision of financial assistance to other member states. However, as Eudey (1998) points out, loss of an autonomous counter-cyclical monetary policy can be understood as the most important long lasting cost of euro adoption, and our results suggest that this cost would not be pronounced in the three candidate countries.

## References

- Aizenman, J., Chinn, M. D., and Ito, H. (2016). Monetary policy spillovers and the trilemma in the new normal: Periphery country sensitivity to core country conditions. Journal of International Money and Finance, 68, 298-330.
- [2] Audzei, V., and Brázdik, F. (2018). Exchange rate dynamics and their effect on macroeconomic volatility in selected CEE countries. Economic Systems, 42(4), 584-596.
- [3] Arias, J., Rubio-Ramírez, J. F., and Waggoner, D. F. (2014). Inference Based on SVAR Identified with Sign and Zero Restrictions: Theory and Applications. International Finance Discussion Papers 1100, Board of Governors of the Federal Reserve Syste (U.S.)
- [4] Arias, J., Rubio-Ramírez, J. F., and Waggoner, D. F. (2018.) Inference Based on Structural Vector Autoregressions Identified With Sign and Zero Restrictions: Theory and Applications, Econometrica, Econometric Society, vol. 86(2), pages 685-720, March
- [5] Artis, M., and Ehrmann, M. (2006). The exchange rate–A shock-absorber or source of shocks? A study of four open economies. Journal of International Money and Finance, 25(6), 874-893.
- [6] Bayoumi T. and B. Eichengreen (1992). Shocking Aspects of European Monetary Unification, NBER Working Paper, No. 3949.
- [7] Bayoumi T. and B. Eichengreen (1993). Is there a conflict between EC enlargement and European monetary unification, Greek Economic Review 15, No. 1, pp 131 – 154
- [8] Bayoumi T. and B. Eichengreen (1994). One money or many? Analysing the prospects for monetary unification in various parts of the World, Princeton Studies in International Finance No. 76

- [9] Bluwstein, K., and Canova, F. (2016). Beggar-thy-neighbor? The international effects of ECB unconventional monetary policy measures. International Journal of Central Banking, 12(3), 69-120.
- [10] Bobeica, E. and Jarocinski, M. (2017). Missing disinflation and missing inflation: the puzzles that aren't, ECB Working paper series, No. 2000, January.
- [11] Canova, F. (2005). The transmission of US shocks to Latin America. Journal of Applied econometrics, 20(2), 229-251.
- [12] Christiano, L. and T. Fitzgerald (2003). The band pass filter, International Economic Review 44 (2), 435–465.
- [13] Ciarlone, A., and Colabella, A. (2016). Spillovers of the ECB's non-standard monetary policy into CESEE economies. Ensayos sobre Política Económica, 34(81), 175-190.
- [14] Clarida, R., and Gali, J. (1994). Sources of real exchange-rate fluctuations: How important are nominal shocks?. In Carnegie-Rochester conference series on public policy (Vol. 41, pp. 1-56). North-Holland.
- [15] Comunale, M. and Kunovac, D. (2017). Exchange rate pass-through in the euro area, ECB Working paper series, No. 2003, February.
- [16] Copaciu, M., Nalban, V., and Bulete, C. (2015, November). REM 2.0-An estimated DSGE model for Romania. In 11th Dynare Conference, Brussels, National Bank of Belgium.
- [17] Colabella, A. (2019). Do the ECB's monetary policies benefit emerging market economies? A GVAR analysis on the crisis and post-crisis period. Bank of Italy, Economic Research and International Relations Area. No. 1207

- [18] Cushman, D. O., and T. Zha (1997). Identifying monetary policy in a small open economy under flexible exchange rates, Journal of Monetary Economics, 39(3), 433-448.
- [19] Ductor, L., and Leiva-Leon, D. (2016). Dynamics of global business cycle interdependence. Journal of International Economics, 102, 110-127.
- [20] Eudey, G. (1998). Why is Europe forming a monetary union?. Business Review, (Nov), 13-21.
- [21] Feldkircher, M. (2015). A global macro model for emerging Europe. Journal of Comparative Economics, 43(3), 706-726.
- [22] Forbes, K., Hjortsoe, I., and Nenova, T. (2018). The shocks matter: improving our estimates of exchange rate pass-through. Journal of International Economics, 114, 255-275.
- [23] Frankel, J. A., and Rose, A. K. (1997). Is EMU more justifiable ex post than ex ante?. European Economic Review, 41(3), 753-760.
- [24] Frankel, J. A., and Rose, A. K. (1998). The endogenity of the optimum currency area criteria. The Economic Journal, 108(449), 1009-1025.
- [25] Giersch, H. (1973). On the desirable degree of flexibility of exchange rates. Review of World Economics, 109(2), 191-213.
- [26] Goczek, L., and Mycielska, D. (2019). Actual monetary policy independence in a small open economy: the Polish perspective. Empirical Economics, 56(2), 499-522.
- [27] Gulde, M. A. M. (1999). The role of the currency board in Bulgaria's stabilization. IMF Policy Discussion Paper, PDP/33/9

- [28] Hajek, J., and Horváth, R. (2018). International spillovers of (un) conventional monetary policy: The effect of the ECB and the US Fed on non-euro EU countries. Economic Systems, 42(1), 91-105.
- [29] Horváth, R., and Rusnák, M. (2009). How important are foreign shocks in a small open economy? The case of Slovakia. Global Economy Journal, 9(1).
- [30] Hanclova, J. (2012). The effects of domestic and external shocks on a small open country: The evidence from the Czech Economy. International Journal of Mathematical Models and Methods in Applied Sciences, 6(2), 366-375.
- [31] Iacoviello, M., and Navarro, G. (2018), Foreign Effects of Higher U.S. Interest Rates, Journal of International Money and Finance, forthcoming.
- [32] Iossifov, P., and Podpiera, J. (2014). Are Non-Euro Area EU Countries Importing Low Inflation from the Euro Area? IMF Working Papers No.14/191, International Monetary Fund.
- [33] Ishiyama, Y. (1975). The theory of optimum currency areas: a survey. Staff papers, No, 22(2), International Monetary Fund.
- [34] Kilian, L. and Lütkepohl, H. (2017). Structural Vector Autoregressive Analysis. Cambridge University Press.
- [35] Koop, G., and Korobilis, D. (2010). Bayesian multivariate time series methods for empirical macroeconomics. Now Publishers Inc.
- [36] Kose, M. A., Otrok, C., and Prasad, E. (2012). Global business cycles: convergence or decoupling?. International Economic Review, 53(2), 511-538.
- [37] McKinnon, R. I. (1963). Optimum currency areas. The American Economic Review, 53(4), 717-725.

- [38] Maćkowiak, B. (2006). How much of the macroeconomic variation in Eastern Europe is attributable to external shocks?. Comparative Economic Studies, 48(3), 523-544.
- [39] Mongelli, F. (2002). "New" views on the optimum currency area theory: What is EMU telling us?, ECB, Working Paper No. 138
- [40] Obstfeld, M., Shambaugh, J. C., and Taylor, A. M. (2005). The trilemma in history: tradeoffs among exchange rates, monetary policies, and capital mobility. Review of Economics and Statistics, 87(3), 423-438.
- [41] Peersman, G. (2011). The relative importance of symmetric and asymmetric shocks: the case of United Kingdom and euro area, Oxford Bulletin of Economics and Statistics, 73(1), 104-118.
- [42] Popa, C. (2008), "Inflation Targeting in an Open Economy: Romania's Experience, Challenges and Future Prospects", CBRT International Conference on "Globalization, Inflation and Monetary Policy", Istanbul
- [43] Potjagailo, G. (2017). Spillover effects from Euro area monetary policy across Europe: A factor-augmented VAR approach. Journal of International Money and Finance, 72, 127-147.
- [44] Rey, H. (2016). International channels of transmission of monetary policy and the Mundellian trilemma. IMF Economic Review, 64(1), 6-35.
- [45] Robertson, J. C., & Tallman, E. W. (1999). Vector autoregressions: forecasting and reality. Economic Review-Federal Reserve Bank of Atlanta, 84(1), 4.
- [46] Stoian, A., and Murarasu, B. (2015). On the exchange rate pass-through in Romania. National Bank of Romania Occasional Papers, No.18.
- [47] Strategy for the adoption of the euro in the Republic of Croatia, Government of the Republic of Croatia and Croatian National Bank, October 2017

[48] Wu, J. C., and Xia, F. D. (2016). Measuring the macroeconomic impact of monetary policy at the zero lower bound. Journal of Money, Credit and Banking, 48(2-3), 253-291.

# Appendices

## A Some stylized facts on Bulgarian, Croatian and Romanian economy

Bulgaria, Croatia and Romania are all small open European transition economies. As new member states, with an obligation to eventually introduce the euro, Bulgaria and Romania joined the European Union in 2007 and Croatia did so in 2013. These countries are strongly connected to the euro area economy, through various trade and financial linkages. Euro area members are the main trading partners of these countries<sup>10</sup>, most of FDI flows originate from the euro area, while banking systems are dominated by foreign-owned bank subsidiaries, with parent banks mostly located in euro area countries. Strong trade and financial integration with the euro area is reflected in the high degree of synchronization of both GDP growth and business cycles (Figure 4).

As for the macroeconomic developments, like peers in the Central and Eastern European (CEE) region, all three countries experienced a boom-bust cycles since the beginning of the 2000s. Growth in the early 2000s was strongly fuelled by accelerating domestic and foreign lending and foreign capital inflows. The global financial crisis that spilled over to Europe had similar effects in all countries, resulting in the recession in 2009. On the other hand, dynamics of recovery was somewhat different across countries. Bulgarian GDP returned to the positive region as early as 2010, but the economy was drawn into the next recession in 2012 due to the European debt crisis. After that, the real activity started to recover gradually. The Croatian economy recorded a prolonged, double deep recession, which lasted from 2009 to 2014. In Romania, after a strong fall in 2009, the economy experienced a gradual recovery and acceleration of growth rates from 2011 onwards. Despite the different paths of the recovery in these countries, their business cycles stayed fairly synchronized

<sup>&</sup>lt;sup>10</sup>According to data obtained from national statistical offices share of euro area countries in total exports and imports in Croatia and Romania stands at around 55%-60%, while in Bulgaria 45%-50%.

with the euro area business cycle even after 2009.

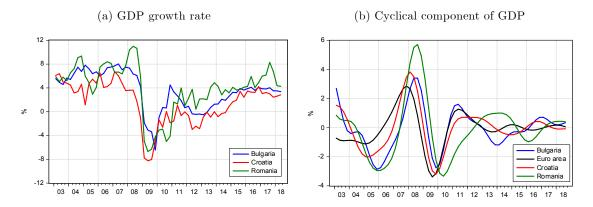


Figure 4: Real GDP growth rates and business cycle synchronization

Note: To extract cyclical components of GDP we applied Christiano and Fitzgerald (2003) band-pass filter with frequency range between 8 and 32 quarters.

Regarding other important characteristics of these economies, the focal point of this paper is related to the different monetary and, especially, exchange rate regimes in these countries. The choice of the exchange rate regime was largely shaped by specific historical economic circumstances and a high degree of deposit and credit euroisation in the financial sectors (see Dumičić, Ljubaj and Martinis, 2018). Bulgaria introduced a currency board in 1997 as a mean of stabilization after the country experienced a prolonged period of a near hyperinflation and several unsuccessful stabilization policies (Gulde, 1999). The choice of monetary and exchange rate regime in Croatia in the early 1990s, namely exchange rate as nominal monetary policy anchor and managed floating exchange rate regime, was motivated by the success of the stabilization program in 1993, based on anchoring inflation expectations through a credible stabilization of the exchange rate. Due to persistent euroisation and strong exposure of all institutional sectors to FX risk, monetary policy makers in Croatia found such a framework to be the most supportive for maintaining price

Source: Eurostat; authors' calculations

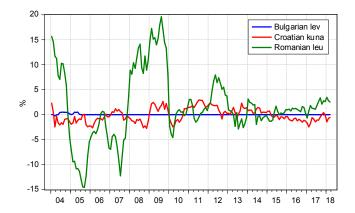


Figure 5: Exchange rate vis-à-vis euro

Source: Eurostat

stability and financial stability. Finally, after years of monetary targeting, at the beginning of the 2000s Romania, which at that time was having to cope with still high inflation rates, started considering inflation targeting as a more favourable policy option. During the period from 2003 to 2005 the Romanian central bank (NBRM), although still in the monetary targeting regime, started to rely more on the interest rate as a policy instrument (accompanied with FX interventions). In August 2005 the NBRM finally switched to direct inflation targeting (Popa, 2008). As for the exchange rate regime in Romania, the IMF classifies it as floating, while the NBRM refers to it as managed floating. Regardless of the classification, Figure 5 illustrates that the Romanian leu has experienced strong volatility over the observed period compared to the Croatian kuna. Variability of exchange rate in Romania was especially pronounced during the period of the global recession and the European debt crisis, when the Romanian leu recorded significant depreciation. Such a reaction suggests that the exchange rate in Romania partially absorbs some of external shocks. Consequently, this could be reflected in a lower contribution of these shocks to domestic GDP and inflation developments. However, strong financial and trade linkages with the euro area suggest that the contributions of external shocks in Romania could still be fairly pronounced.

## **B** Data and Figures

Variable	Description	Source
$GDP_{EA}$	Euro area real GDP, million euro, SA	Eurostat
$HICP_{EA}$	Euro area prices, all items, 2015=100, SA	ECB
$MP_{EA}$	Wu and Xia shadow interest rate	Cynthia Wu web page
$GDP_D$	Real GDP for Bulgaria, Croatia and Romania, million euro, SA	Eurostat
$HICP_D$	HICP prices for Bulgaria, Croatia and Romania, 2015=100, SA	Eurostat
$ER_D$	Domestic exchange rate to euro for Croatia and Romania	Eurostat
$MP_D$	Reference interest rate for Romania	National Bank of Romania

Table 3: Data description and sources	
---------------------------------------	--

Note: Prices are seasonally adjusted using X-11 procedure.

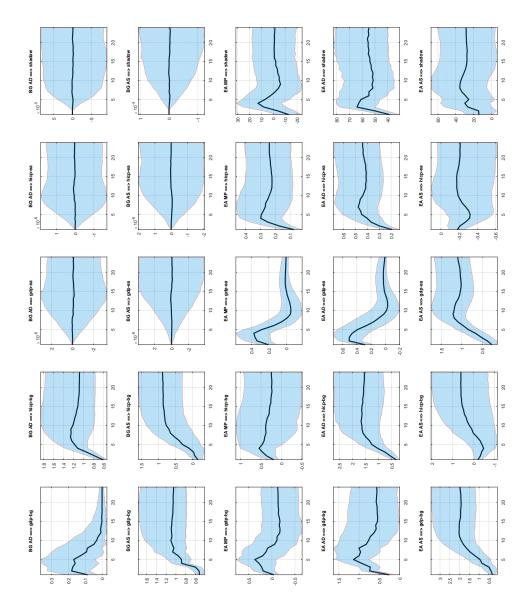


Figure 6: Impulse response functions for Bulgaria

Note: Results are represented with pointwise median and 68% confidence bands.

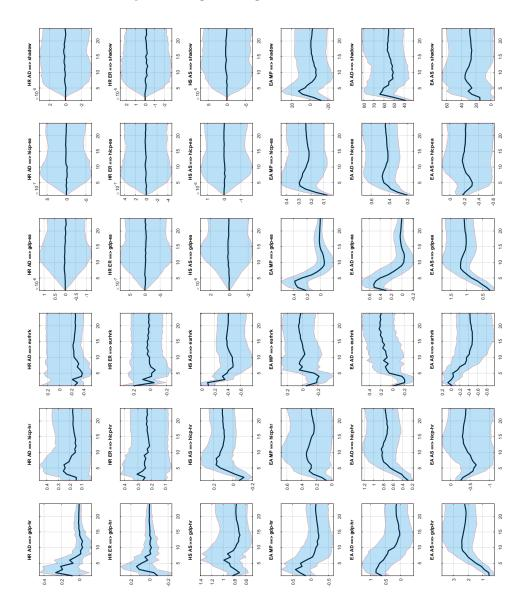


Figure 7: Impulse response functions for Croatia

Note: Results are represented with pointwise median and 68% confidence bands.

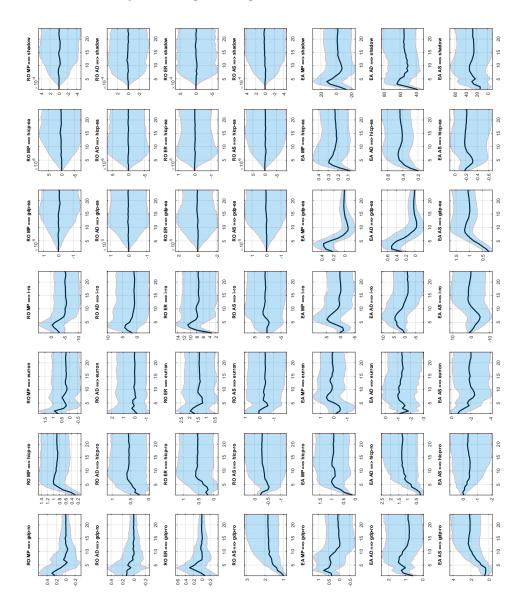


Figure 8: Impulse response functions for Romania

Note: Results are represented with pointwise median and 68% confidence bands.

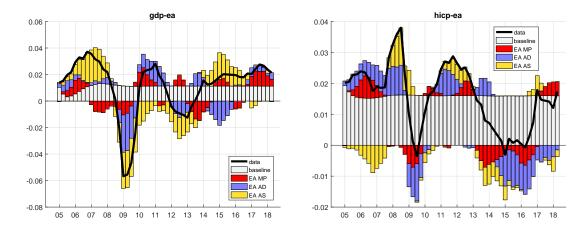
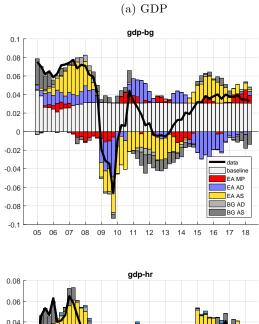
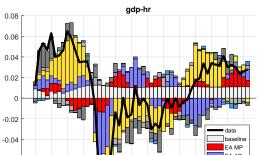

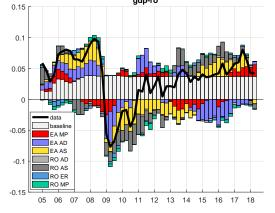


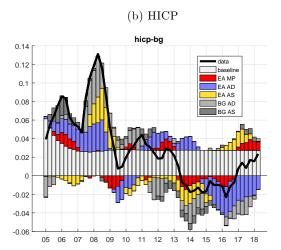
Figure 9: Historical decomposition of GDP and HICP for euro area (annual changes)

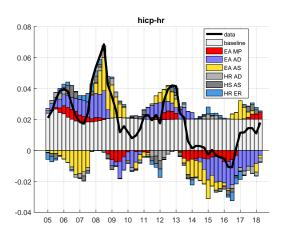












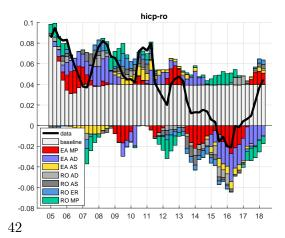
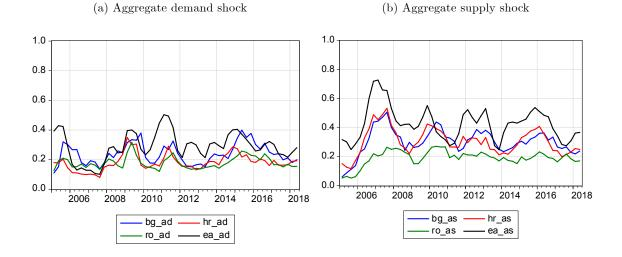
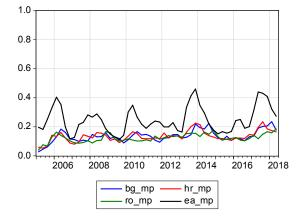


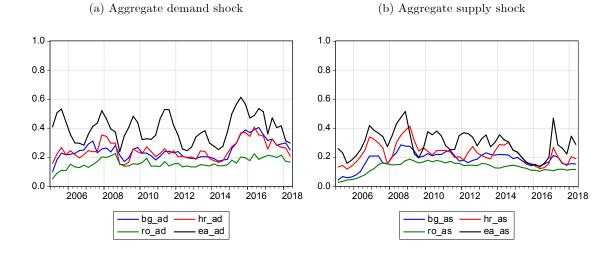
Figure 10: Historical decomposition of GDP and HICP for Bulgaria, Croatia and Romania (annual changes)



### Figure 11: Relative importance of euro area shocks to GDP

(c) Monetary policy shock





### Figure 12: Relative importance of euro area shocks to HICP

(c) Monetary policy shock

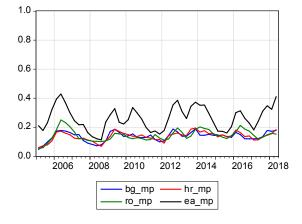


Figure 13: Contribution of common shocks to GDP and HICP (median and 68% confidence bands)

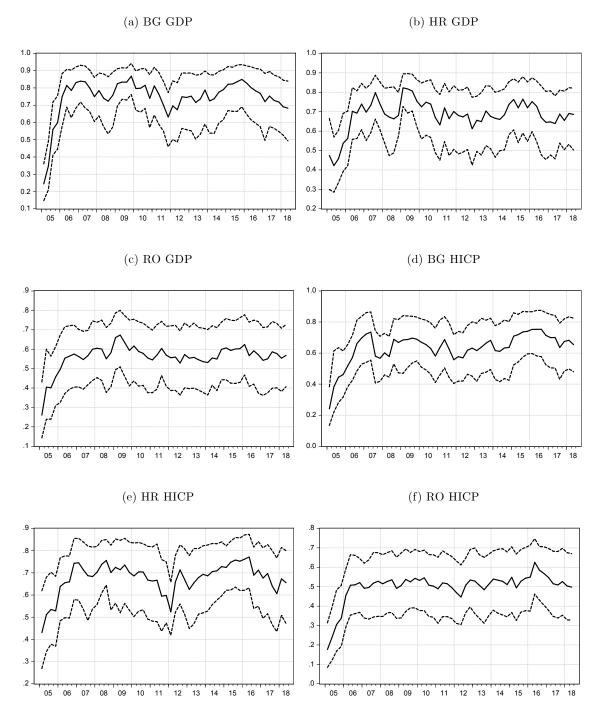
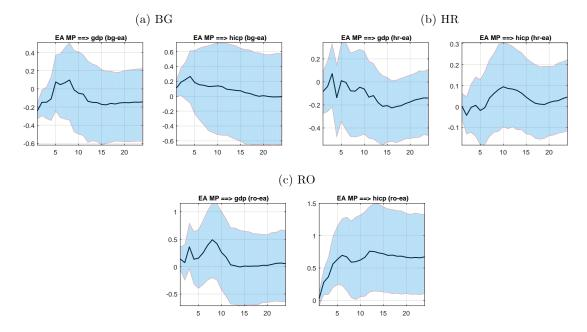


Figure 14: Difference of IRFs of the ECB monetary policy shock on GDP and inflation between euro candidate countries and euro area



Note: Results are represented with pointwise median and 68% confidence bands.

## The following Working Papers have been published:

W-2         January 2000         Is Unefficial Economy a Source of Corruption?         Michael Faulend and Ved           W-3         September 2000         Correlation between the Business Cycles of Germany, Hungary, the Czech Republic and Ocata         Velimir Sonje and Igeta VR           W-4         September 2000         Exchange Rate and Octput in the Aftermath of the Great Depression and During the Transition Period in Central Europe         Velimir Sonje           W-5         September 2000         The Monthly Transaction Money Demand in Croatia         Ante Babid           W-6         August 2001         General Equilibrium Analysis of Croatia's Accession to the World Trade Organization         Usernix Sonjange, Davo Glenn W. Harrison           W-7         February 2002         Efficiency of Banks in Croatia: A DEA Appreach         Igor Jennix Stucka           W-8         July 2002         A Comparison of Two Econometric Models (OLS and SUR) for Forecasting Croatian Tourism Anrivals         Timomir Stucka           W-9         November 2002         Privatization, Foreign Bank Entry and Bank Efficiency in Croatia: A Fourier- Fiexible Function Stochastic Cost Frontine Analysis         Evan Kraft           W-10         December 2002         Foreign Banks in Croatia: Another Look         Evan Kraft           W-11         October 2003         The Impact of Exchange Rate Changes on the Trade Balance in Croatia         Tok Krznar           W-13         June 20	o. Da	ate	Title	Author(s)
W-3         September 2000         Measuring the Similarities of Economic Developments in Central Europe: A Correlation between the Business Cycles of Germany, Hungary, the Czech Bepublic and Croatia         Velimir Sonje and Igeta V Republic and Croatia           W-4         September 2000         Exchange Rate and Output in the Aftermath of the Great Depression and During the Transition Period in Central Europe         Velimir Sonje           W-5         September 2000         The Monthly Transaction Money Demand in Croatia         Ante Babić           W-6         August 2001         General Equilibrium Analysis of Croatia's Accession to the World Trade Organization         Jans Ante Babić           W-7         February 2002         Efficiency of Banks in Croatia: A DEA Approach         Igor Jernit's and Boris Vuji           W-8         July 2002         A Comparison of Two Econometric Models (OLS and SUR) for Forecasting Croatian Tourism Arrivals         Evan Kraft, Richard Holler Payne           W-10         December 2002         Foreign Banks in Croatia: Another Look         Evan Kraft           W-11         October 2003         The Impact of Exchange Rate Changes on the Trade Balance in Croatia         Ivo Kraft           W-12         August 2004         Currency Crisis: Theory and Practice with Application to Croatia         Ivo Kraft           W-13         June 2005         Price Level Convergence: Croatia, Transition Countries and the EU         Daniel Nestić	-1 De	ecember 1999	Croatia in the Second Stage of Transition, 1994–1999	Velimir Šonje and Boris Vujčić
W-3.         September 2000         Correlation between the Business Cycles of Germany, Hungary, the Czech         Vellmir Sonje and Igeta Vr Bepublic and Croataia           W-4         September 2000         Exchange Rate and Output in the Aftermath of the Great Depression and During the Transition Period in Central Europe         Vellmir Sonje           W-5         September 2000         The Monthly Transaction Money Demand in Croata         Ante Babic           W-6         August 2001         General Equilibrium Analysis of Croata's Accession to the World Trade Organization         Jaarmika Schlinger, Davo Organization           W-7         February 2002         Efficiency of Banks in Croatia: A DEA Approach         Igor Jermit and Boris Wij           W-8         July 2002         A Comparison of Tvo Econometric Models (CLS and SUR) for Forecasting Croatain Tourism Arrivals         Thomir Stucka           W-9         November 2002         Foreign Bank Entry and Bank Efficiency in Croata's A Fourier Plexible Function Stochastic Cost Frontier Analysis         Evan Kraft           W-10         December 2002         Foreign Bank Entry and Bank Efficiency in Croata's         Evan Kraft           W-11         October 2003         The Impact of Exchange Rate Changes on the Trade Balance in Croata         Thomir Stucka           W-12         August 2004         Correner Crists: Theory and Practice with Application to Croatia         More Kraft           W-13 <t< td=""><td>-2 Ja</td><td>anuary 2000</td><td>Is Unofficial Economy a Source of Corruption?</td><td>Michael Faulend and Vedran Šošić</td></t<>	-2 Ja	anuary 2000	Is Unofficial Economy a Source of Corruption?	Michael Faulend and Vedran Šošić
Wi-4         September 2000         During the Transition Period in Central Europe         Vesitive           Wi-5         September 2000         The Monthly Transaction Money Demand in Croatia         Ante Babić           Wi-6         August 2001         General Equilibrium Analysis of Croatia's Accession to the World Trade         Jasmitha Sohniger, Duo           Wi-7         February 2002         Efficiency of Banks in Croatia: A DEA Approach         Igor Jernić and Boris Vuji           Wi-8         July 2002         Corpatization, Foreign Bank Entry and Bank Efficiency in Croatia: A Fourier-Period Exan Kraft, Richard Holfe Periode Evan Kraft         Evan Kraft, Richard Holfe Period           Wi-10         December 2002         Foreign Banks in Croatia: Another Look         Evan Kraft           Wi-11         October 2003         The Impact of Exchange Rate Changes on the Trade Balance in Croatia         Thomir Stučka           Wi-12         August 2004         Currency Crisis: Theory and Practice with Application to Croatia         two Krznar           Wi-13         June 2005         Price Level Convergence: Creatia, Transition Countries and the EU         Danijel Nestić           Wi-14         March 2006         How Competitive Is Croatia's Banking System?         Evan Kraft           Wi-15         November 2005         Short-Term Forecasting of Inflation in Croatia         Nadreja Punik and Davor           Wi-16	-3 Se	eptember 2000	Correlation between the Business Cycles of Germany, Hungary, the Czech	Velimir Šonje and Igeta Vrbanc
W-6         August 2001         General Equilibrium Analysis of Orostia's Accession to the World Trade Organization         Jasminka Schinger, Davo Glenn W. Harrison           W-7         February 2002         Efficiency of Banks in Croatia: A DEA Approach         Igor Jernrid and Borls Vuji           W-8         July 2002         A Comparison of Two Econometric Models (OLS and SUR) for Forecasting Croatian Tourism Arrivals         Thomir Stučka           W-9         November 2002         Privisitzation, Foreign Bank Entry and Bank Efficiency in Croatia: A Fourier- Flexible Function Stochastic Cost Frontier Analysis         Evan Kraft, Richard Hoffe Prayne           W-10         December 2002         Foreign Banks in Croatia: Another Look         Evan Kraft           W-11         October 2003         The Impact of Exchange Rate Changes on the Trade Balance in Croatia         Tihomir Stučka           W-12         August 2004         Currency Grisis: Theory and Practice with Application to Croatia         Ivo Krznar           W-13         June 2005         Price Level Convergence: Croatia, Transition Countries and the EU         Danijel Nestić           W-14         March 2006         How Competitive Is Croatia's Banking System?         Evan Kraft           W-15         November 2006         Short-Term Forecasting of Inflation in Croatia with Seasonal ARIMA Processes         Andreja Lunik and Davor Kuno Silvo Basea and Zeijka Si           W-16         December 2	-4 Se	eptember 2000		Velimir Šonje
Wi-B         August 2001         Organization         Glenn W. Harrison           W-7         February 2002         Efficiency of Banks in Croatia: A DEA Approach         Igor Jemnić and Boris Vuji           W-8         July 2002         A Comparison of Two Econometric Models (OLS and SUR) for Forecasting Croatian Tourism Arrivals         Thomir Stučka           W-9         November 2002         Privatization, Foreign Bank Entry and Bank Efficiency in Croatia: A Fourier- PlaxMet 2002         Evan Kraft           W-10         December 2002         Foreign Banks in Croatia: Another Look         Evan Kraft           W-11         October 2003         The Impact of Exchange Rate Changes on the Trade Balance in Croatia         Thomir Stučka           W-13         June 2005         Price Level Convergence: Croatia, Transition Countries and the EU         Danijel Nestić           W-14         March 2006         How Competitive Is Croatia's Banking System?         Evan Kraft           W-15         November 2008         Microstructure of Foreign Exchange Market in Croatia         Tomislav Galac, Ante Bur           W-16         December 2008         International Business Cycles with Frictions in Goods and Factors Markets         Ivo Krznar           W-16         June 2008         International Business Cycles with Frictions in Goods and Factors Markets         Ivo Krznar           W-19         December 2008	-5 Se	eptember 2000	The Monthly Transaction Money Demand in Croatia	Ante Babić
W-8         July 2002         A Comparison of Two Econometric Models (QLS and SUR) for Forecasting Croatian Tourism Arrivals         Thomir Stučka           W-9         November 2002         Privatization, Foreign Bank Entry and Bank Efficiency in Croatia: A Fourier- lexible Function Stochastic Cost Frontier Analysis         Evan Kraft, Richard Hoffer Payne           W-10         December 2002         Foreign Banks in Croatia: Another Look         Evan Kraft           W-11         October 2003         The Impact of Exchange Rate Changes on the Trade Balance in Croatia         Tihomir Stučka           W-12         August 2004         Currency Crisis: Theory and Practice with Application to Croatia         Ivo Krznar           W-13         June 2005         Price Level Convergence: Croatia, Transition Countries and the EU         Danijel Nestić           W-14         March 2006         How Competitive Is Croatia's Banking System?         Evan Kraft           W-15         November 2006         Microstructure of Foreigin Exchange Market in Croatia         Tomislav Galac, Ante Buri           W-16         December 2006         Short-Term Forecasting of Inflation in Croatia with Seasonal ARIMA Processes         Andreja Pufnik and Davor           W-17         February 2008         International Business Cycles with Frictions in Goods and Factors Markets         Ivo Krznar           W-20         May 2009         Contagion Risk in the Croatian Banking System <td>-6 Au</td> <td>ugust 2001</td> <td></td> <td>Jasminka Šohinger, Davor Galinec and Glenn W. Harrison</td>	-6 Au	ugust 2001		Jasminka Šohinger, Davor Galinec and Glenn W. Harrison
Wi-3       July 2002       Croatian Tourism Arrivalis       Inform Studka         Wi-9       November 2002       Privatization, Foreign Bank Entry and Bank Efficiency in Croatia: A Fourier- Flexible Prunction Stochastic Cost Frontier Analysis       Evan Kraft, Richard Hollen Payne         Wi-10       December 2002       Foreign Banks in Croatia: Another Look       Evan Kraft         Wi-11       October 2003       The Impact of Exchange Rate Changes on the Trade Balance in Croatia       Inform Stučka         Wi-12       August 2004       Currency Crisis: Theory and Practice with Application to Croatia       Ivo Krznar         Wi-13       June 2005       Price Level Convergence: Croatia, Transition Countries and the EU       Danijel Nestić         Wi-14       March 2006       How Competitive Is Croatia's Banking System?       Evan Kraft         Wi-15       November 2006       Microstructure of Foreign Exchange Market in Croatia       Tomislav Galac, Arite Buri         Wi-15       December 2006       Short-Term Forecasting of Inflation in Croatia       Maroje Lang, Davor Kung Slivio Bassá and Zeljka S         Wi-18       June 2008       International Business Cycles with Frictions in Goods and Factors Markets       Ivo Krznar         Wi-20       May 2009       Contagion Risk in the Croatian Banking System       Marko Krznar         Wi-21       October 2009       Optimal International Reserves o	-7 Fe	ebruary 2002	Efficiency of Banks in Croatia: A DEA Approach	Igor Jemrić and Boris Vujčić
Wi-9         November 2002         Flexible Function Stochastic Cost Frontier Analysis         Payne           W-10         December 2002         Foreign Banks in Croatia: Another Look         Evan Kraft           W-11         October 2003         The Impact of Exchange Rate Changes on the Trade Balance in Croatia         Tihomir Stučka           W-12         August 2004         Currency Crisis: Theory and Practice with Application to Croatia         Ivo Krznar           W-13         June 2005         Price Level Convergence: Croatia, Transition Countries and the EU         Danijel Nestić           W-14         March 2006         How Competitive Is Croatia's Banking System?         Evan Kraft           W-15         November 2006         Microstructure of Foreign Exchange Market in Croatia         Tomislav Galac, Ante Buri           W-16         December 2006         Short-Term Forecasting of Inflation in Croatia with Seasonal ARIMA Processes         Andreja Pufnik and Davor           W-17         February 2008         Modelling of Currency outside Banks in Croatia         Maroje Lang, Davor Kuno Silvio Basac and Zejiks Si           W-18         June 2008         International Business Cycles with Frictions in Goods and Factors Markets         Ivo Krznar           W-20         May 2009         Contagion Risk in the Croatian Banking System         Marko Krznar           W-21         October 2009         <	-8 Ju	uly 2002		Tihomir Stučka
W-11       October 2003       The Impact of Exchange Rate Changes on the Trade Balance in Croatia       Tihomir Stučka         W-12       August 2004       Currency Crisis: Theory and Practice with Application to Croatia       Ivo Krznar         W-13       June 2005       Price Level Convergence: Croatia, Transition Countries and the EU       Danijel Nestić         W-14       March 2006       How Competitive Is Croatia's Banking System?       Evan Kraft         W-15       November 2006       Microstructure of Foreign Exchange Market in Croatia       Tomislav Galac, Ante Buri         W-16       December 2006       Short-Term Forecasting of Inflation in Croatia with Seasonal ARIMA Processes       Andreja Pufnik and Davor         W-17       February 2008       Modelling of Currency outside Banks in Croatia       Maroje Lang, Davor Kuno         W-19       December 2008       International Business Cycles with Frictions in Goods and Factors Markets       Ivo Krznar         W-20       May 2009       Contagion Risk in the Croatian Banking System       Marko Krznar         W-21       October 2009       Optimal International Reserves of the CNB with Endogenous Probability of Nor Kraner, Maroje Lang       Nikola Bokan, Lovorka Gr         W-22       December 2009       The Impact of the Financial Crisis and Policy Responses in Croatia       Nikola Bokan, Lovorka Gr         W-23       April 2010       H	-9 No	ovember 2002		Evan Kraft, Richard Hofler and James Payne
W-12       August 2004       Currency Crisis: Theory and Practice with Application to Croatia       Ivo Krznar         W-13       June 2005       Price Level Convergence: Croatia, Transition Countries and the EU       Danijel Nestić         W-14       March 2006       How Competitive Is Croatia's Banking System?       Evan Kraft         W-15       November 2006       Microstructure of Foreign Exchange Market in Croatia       Tomislav Galac, Ante Buri         W-16       December 2006       Short-Term Forecasting of Inflation in Croatia with Seasonal ARIMA Processes       Andreja Pufnik and Davor         W-17       February 2008       Modelling of Currency outside Banks in Croatia       Maroje Lang, Davor Kunovac, Enes Doz         W-19       December 2008       International Business Cycles with Frictions in Goods and Factors Markets       Ivo Krznar         W-20       May 2009       Contagion Risk in the Croatian Banking System       Marko Krznar         W-21       October 2009       Optimal International Reserves of the CNB with Endogenous Probability of Vo Krznar Knar (wrzna Kraig)       Ana Maria Čeh and Ivo Kr         W-23       April 2010       Habit Persistence and International Comovements       Alexandre Dmitrie and Iv         W-24       April 2010       Capital Inflows and Efficiency of Sterilisation – Estimation of Sterilisation and Offset Coefficients       Igor Ljubaj, Ana Martinis a <t< td=""><td>-10 De</td><td>ecember 2002</td><td>Foreign Banks in Croatia: Another Look</td><td>Evan Kraft</td></t<>	-10 De	ecember 2002	Foreign Banks in Croatia: Another Look	Evan Kraft
W-13       June 2005       Price Level Convergence: Croatia, Transition Countries and the EU       Danijel Nestić         W-14       March 2006       How Competitive Is Croatia's Banking System?       Evan Kraft         W-15       November 2006       Microstructure of Foreign Exchange Market in Croatia       Tomislav Galac, Ante Buri         W-16       December 2006       Short-Term Forecasting of Inflation in Croatia with Seasonal ARIMA Processes       Andreja Pufnik and Davor         W-17       February 2008       Modelling of Currency outside Banks in Croatia       Marcip Lang, Davor Kuno         W-18       June 2008       International Business Cycles with Frictions in Goods and Factors Markets       Ivo Krznar         W-19       December 2008       Use of the Hedonic Method to Calculate an Index of Real Estate Prices in Croatia       Davor Kunovac, Enes Box Croatia         W-20       May 2009       Contagion Risk in the Croatian Banking System       Marko Krznar         W-21       October 2009       Optimal International Reserves of the CNB with Endogenous Probability of Vo Krznar, Maroje Lang       Ana Maria Ceh and Ivo Kr         W-22       December 2009       The Impact of the Financial Crisis and Policy Responses in Croatia       Nikola Bokan, Lovorka Gr         W-23       April 2010       Habit Persistence and International Comovements       Alexandre Dmitriev and Iv         W-24       Apri	-11 Oc	ctober 2003	The Impact of Exchange Rate Changes on the Trade Balance in Croatia	Tihomir Stučka
W-14       March 2006       How Competitive Is Croatia's Banking System?       Evan Kraft         W-15       November 2006       Microstructure of Foreign Exchange Market in Croatia       Tomislav Galac, Ante Buri         W-16       December 2006       Short-Term Forecasting of Inflation in Croatia with Seasonal ARIMA Processes       Andreja Pufnik and Davor         W-17       February 2008       Modelling of Currency outside Banks in Croatia       Maroje Lang, Davor Kuno         W-18       June 2008       International Business Cycles with Frictions in Goods and Factors Markets       Ivo Krznar         W-19       December 2008       Use of the Hedonic Method to Calculate an Index of Real Estate Prices in Croatia       Davor Kunovac, Enes Doz Gorana Lukinić, Andreja F         W-20       May 2009       Contagion Risk in the Croatian Banking System       Marko Krznar         W-21       October 2009       Optimal International Reserves of the CNB with Endogenous Probability of Crisis       Ana Maria Čeh and Ivo Kr         W-22       December 2009       The Impact of the Financial Crisis and Policy Responses in Croatia       Nikola Bokan, Lovorka Gr         W-23       April 2010       Habit Persistence and International Comovements       Alexandre Dmitriev and Iv         W-24       April 2010       Capital Inflows and Efficiency of Sterilisation – Estimation of Sterilisation and Bobié       Mrkaij         W-26 <td>-12 Au</td> <td>ugust 2004</td> <td>Currency Crisis: Theory and Practice with Application to Croatia</td> <td>Ivo Krznar</td>	-12 Au	ugust 2004	Currency Crisis: Theory and Practice with Application to Croatia	Ivo Krznar
W-15         November 2006         Microstructure of Foreign Exchange Market in Croatia         Tomislav Galac, Ante Buri           W-16         December 2006         Short-Term Forecasting of Inflation in Croatia with Seasonal ARIMA Processes         Andreja Pufnik and Davor           W-17         February 2008         Modelling of Currency outside Banks in Croatia         Maroje Lang, Davor Kuno Silvio Basač and Željka Š           W-18         June 2008         International Business Cycles with Frictions in Goods and Factors Markets         Ivo Krznar           W-19         December 2008         Use of the Hedonic Method to Calculate an Index of Real Estate Prices in Croatia         Davor Kunovac, Enes Doz Gorana Lukinić, Andreja F           W-20         May 2009         Contagion Risk in the Croatian Banking System         Marko Krznar           W-21         October 2009         Optimal International Reserves of the CNB with Endogenous Probability of Krznar, Maroje Lang         Ana Maria Čeh and Ivo Kr           W-22         December 2009         The Impact of the Financial Crisis and Policy Responses in Croatia         Nikola Bokan, Lovorka Gr           W-23         April 2010         Habit Persistence and International Comovements         Alexandre Dmiriev and Iv           W-24         April 2010         Income and Price Elasticities of Croatian Trade – A Panel Data Approach         Vida Bobić           W-25         April 2010         Income and	-13 Ju	une 2005	Price Level Convergence: Croatia, Transition Countries and the EU	Danijel Nestić
W-16       December 2006       Short-Term Forecasting of Inflation in Croatia with Seasonal ARIMA Processes       Andreja Pufnik and Davor         W-17       February 2008       Modelling of Currency outside Banks in Croatia       Maroje Lang, Davor Kuno Slivio Basač and Željka Šl         W-18       June 2008       International Business Cycles with Frictions in Goods and Factors Markets       Ivo Krznar         W-19       December 2008       Use of the Hedonic Method to Calculate an Index of Real Estate Prices in Croatia       Davor Kunovac, Enes Doz Gorana Lukinić, Andreja F         W-20       May 2009       Contagion Risk in the Croatian Banking System       Marko Krznar         W-21       October 2009       Optimal International Reserves of the CNB with Endogenous Probability of Crisis       Ana Maria Čeh and Ivo Kr         W-22       December 2009       The Impact of the Financial Crisis and Policy Responses in Croatia       Nikola Bokan, Lovorka Gr         W-23       April 2010       Habit Persistence and International Comovements       Alexandre Dmitriev and Iv         W-24       April 2010       Capital Inflows and Efficiency of Sterilisation – Estimation of Sterilisation and Gor Ljubaj, Ana Martinis a Mrkaij       Mrkaij         W-25       April 2010       Income and Price Elasticities of Croatian Trade – A Panel Data Approach       Vida Bobić         W-26       December 2010       Impact of External Shocks on Domestic Inflation and G	-14 Ma	larch 2006	How Competitive Is Croatia's Banking System?	Evan Kraft
W-17February 2008Modelling of Currency outside Banks in CroatiaMaroje Lang, Davor Kuno Silvio Basač and Željka ŠiW-18June 2008International Business Cycles with Frictions in Goods and Factors MarketsIvo KrznarW-19December 2008Use of the Hedonic Method to Calculate an Index of Real Estate Prices in CroatiaDavor Kunovac, Enes Doz Gorana Lukinić, Andreja FW-20May 2009Contagion Risk in the Croatian Banking SystemMarko KrznarW-21October 2009Optimal International Reserves of the CNB with Endogenous Probability of CrisisAna Maria Čeh and Ivo KrW-22December 2009The Impact of the Financial Crisis and Policy Responses in CroatiaNikola Bokan, Lovorka Gr Ivo Krznar, Maroje LangW-23April 2010Habit Persistence and International ComovementsAlexandre Dmitriev and IvW-24April 2010Capital Inflows and Efficiency of Sterilisation – Estimation of Sterilisation and Offset CoefficientsIgor Ljubaj, Ana Marinis a MrkaljW-26December 2010Income and Price Elasticities of Croatian Trade – A Panel Data ApproachVida BobićW-27December 2010Impact of External Shocks on Domestic Inflation and GDPIvo Krznar and Davor KuW-28January 2011A Credit Market Disequilibrium Model And Periods of Credit CrunchAna Maria Čeh, Mirna Dur KrznarW-28November 2011Identifying Recession and Expansion Periods in CroatiaIvo KrznarW-30November 2011Estimating Credit Migration Matrices with Aggregate Data – Bayesian ApproachDavor Kunovac	-15 No	ovember 2006	Microstructure of Foreign Exchange Market in Croatia	Tomislav Galac, Ante Burić, Ivan Huljak
W-17       Peortary 2008       Modelling of Currency outside Banks in Croatia       Silvio Basač and Željka Ši         W-18       June 2008       International Business Cycles with Frictions in Goods and Factors Markets       Ivo Krznar         W-19       December 2008       Use of the Hedonic Method to Calculate an Index of Real Estate Prices in Croatia       Davor Kunovac, Enes Doz Gorana Lukinić, Andreja F         W-20       May 2009       Contagion Risk in the Croatian Banking System       Marko Krznar         W-21       October 2009       Optimal International Reserves of the CNB with Endogenous Probability of Crisis       Ana Maria Čeh and Ivo Kr         W-22       December 2009       The Impact of the Financial Crisis and Policy Responses in Croatia       Nikola Bokan, Lovorka Gr Ivo Krznar, Maroje Lang         W-23       April 2010       Habit Persistence and International Comovements       Alexandre Dmitriev and Iv         W-24       April 2010       Capital Inflows and Efficiency of Sterilisation – Estimation of Sterilisation and Offset Coefficients       Igor Ljubaj, Ana Martinis a Mrkalj         W-26       December 2010       Income and Price Elasticities of Croatian Trade – A Panel Data Approach       Vida Bobić         W-27       December 2010       Impact of External Shocks on Domestic Inflation and GDP       Ivo Krznar and Davor Ku         W-27       December 2010       The Central Bank as Crisis-Manager in Croatia – A Counterf	-16 De	ecember 2006	Short-Term Forecasting of Inflation in Croatia with Seasonal ARIMA Processes	Andreja Pufnik and Davor Kunovac
W-19December 2008Use of the Hedonic Method to Calculate an Index of Real Estate Prices in CroatiaDavor Kunovac, Enes Do Gorana Lukinić, Andreja FW-20May 2009Contagion Risk in the Croatian Banking SystemMarko KrznarW-21October 2009Optimal International Reserves of the CNB with Endogenous Probability of CrisisAna Maria Čeh and Ivo KrW-22December 2009The Impact of the Financial Crisis and Policy Responses in CroatiaNikola Bokan, Lovorka Gr Ivo Krznar, Maroje LangW-23April 2010Habit Persistence and International ComovementsAlexandre Dmitriev and Iv MrkaljW-24April 2010Capital Inflows and Efficiency of Sterilisation – Estimation of Sterilisation and Offset CoefficientsIgor Ljubaj, Ana Martinis a MrkaljW-26December 2010Income and Price Elasticities of Croatian Trade – A Panel Data ApproachVida BobićW-27December 2010Impact of External Shocks on Domestic Inflation and GDPIvo Krznar and Davor Ku Wr27W-28January 2011A Credit Market Disequilibrium Model And Periods of Credit CrunchAna Maria Čeh, Mirna Dur KrznarW-29November 2011Identifying Recession and Expansion Periods in CroatiaIvo KrznarW-30November 2011Estimating Credit Migration Matrices with Aggregate Data – Bayesian ApproachDavor Kunovac	-17 Fe	ebruary 2008	Modelling of Currency outside Banks in Croatia	Maroje Lang, Davor Kunovac, Silvio Basač and Željka Štaudinger
W-19December 2008CroatiaGorana Lukinić, Andreja FW-20May 2009Contagion Risk in the Croatian Banking SystemMarko KrznarW-21October 2009Optimal International Reserves of the CNB with Endogenous Probability of CrisisAna Maria Čeh and Ivo KrW-22December 2009The Impact of the Financial Crisis and Policy Responses in CroatiaNikola Bokan, Lovorka Gr Ivo Krznar, Maroje LangW-23April 2010Habit Persistence and International ComovementsAlexandre Dmitriev and IvW-24April 2010Capital Inflows and Efficiency of Sterilisation – Estimation of Sterilisation and Offset CoefficientsIgor Ljubaj, Ana Martinis a MrkaljW-25April 2010Income and Price Elasticities of Croatian Trade – A Panel Data ApproachVida BobićW-27December 2010Impact of External Shocks on Domestic Inflation and GDPIvo Krznar and Davor KuW-28January 2011A Credit Market Disequilibrium Model And Periods of Credit CrunchAna Maria Čeh, Mirna Dur KrznarW-29November 2011Identifying Recession and Expansion Periods in CroatiaIvo KrznarW-30November 2011Estimating Credit Migration Matrices with Aggregate Data – Bayesian ApproachDavor Kunovac	-18 Ju	une 2008	International Business Cycles with Frictions in Goods and Factors Markets	Ivo Krznar
W-21October 2009Optimal International Reserves of the CNB with Endogenous Probability of CrisisAna Maria Čeh and Ivo KrW-22December 2009The Impact of the Financial Crisis and Policy Responses in CroatiaNikola Bokan, Lovorka Gr Ivo Krznar, Maroje LangW-23April 2010Habit Persistence and International ComovementsAlexandre Dmitriev and IvW-24April 2010Capital Inflows and Efficiency of Sterilisation – Estimation of Sterilisation and Offset CoefficientsIgor Ljubaj, Ana Martinis a MrkaljW-25April 2010Income and Price Elasticities of Croatian Trade – A Panel Data ApproachVida BobićW-26December 2010Impact of External Shocks on Domestic Inflation and GDPIvo Krznar and Davor Ku Wr27W-28January 2011A Credit Market Disequilibrium Model And Periods of Credit CrunchAna Maria Čeh, Mirna Dut KrznarW-29November 2011Identifying Recession and Expansion Periods in CroatiaIvo Krznar Davor KunovacW-30November 2011Estimating Credit Migration Matrices with Aggregate Data – Bayesian ApproachDavor Kunovac	-19 De	ecember 2008		Davor Kunovac, Enes Đozović, Gorana Lukinić, Andreja Pufnik
W-21October 2009CrisisAna Maria Cen and Wo KrW-22December 2009The Impact of the Financial Crisis and Policy Responses in CroatiaNikola Bokan, Lovorka Gr Ivo Krznar, Maroje LangW-23April 2010Habit Persistence and International ComovementsAlexandre Dmitriev and IvoW-24April 2010Capital Inflows and Efficiency of Sterilisation – Estimation of Sterilisation and Offset CoefficientsIgor Ljubaj, Ana Martinis a MrkaljW-25April 2010Income and Price Elasticities of Croatian Trade – A Panel Data ApproachVida BobićW-26December 2010Impact of External Shocks on Domestic Inflation and GDPIvo Krznar and Davor KuW-27December 2010The Central Bank as Crisis-Manager in Croatia – A Counterfactual AnalysisTomislav GalacW-28January 2011A Credit Market Disequilibrium Model And Periods of Credit CrunchAna Maria Čeh, Mirna Dur KrznarW-29November 2011Identifying Recession and Expansion Periods in CroatiaIvo KrznarW-30November 2011Estimating Credit Migration Matrices with Aggregate Data – Bayesian ApproachDavor Kunovac	-20 Ma	lay 2009	Contagion Risk in the Croatian Banking System	Marko Krznar
W-22       December 2009       The Impact of the Financial Crisis and Policy Responses in Croatia       Ivo Krznar, Maroje Lang         W-23       April 2010       Habit Persistence and International Comovements       Alexandre Dmitriev and Iv         W-24       April 2010       Capital Inflows and Efficiency of Sterilisation – Estimation of Sterilisation and Offset Coefficients       Igor Ljubaj, Ana Martinis a         W-25       April 2010       Income and Price Elasticities of Croatian Trade – A Panel Data Approach       Vida Bobić         W-26       December 2010       Impact of External Shocks on Domestic Inflation and GDP       Ivo Krznar and Davor Ku         W-27       December 2010       The Central Bank as Crisis-Manager in Croatia – A Counterfactual Analysis       Tomislav Galac         W-28       January 2011       A Credit Market Disequilibrium Model And Periods of Credit Crunch       Ana Maria Čeh, Mirna Dut Krznar         W-29       November 2011       Identifying Recession and Expansion Periods in Croatia       Ivo Krznar         W-30       November 2011       Estimating Credit Migration Matrices with Aggregate Data – Bayesian Approach       Davor Kunovac	-21 Oc	ctober 2009		Ana Maria Čeh and Ivo Krznar
W-24April 2010Capital Inflows and Efficiency of Sterilisation – Estimation of Sterilisation and Offset CoefficientsIgor Ljubaj, Ana Martinis a MrkaljW-25April 2010Income and Price Elasticities of Croatian Trade – A Panel Data ApproachVida BobićW-26December 2010Impact of External Shocks on Domestic Inflation and GDPIvo Krznar and Davor KuW-27December 2010The Central Bank as Crisis-Manager in Croatia – A Counterfactual AnalysisTomislav GalacW-28January 2011A Credit Market Disequilibrium Model And Periods of Credit CrunchAna Maria Čeh, Mirna Dur KrznarW-29November 2011Identifying Recession and Expansion Periods in CroatiaIvo KrznarW-30November 2011Estimating Credit Migration Matrices with Aggregate Data – Bayesian ApproachDavor Kunovac	-22 De	ecember 2009	The Impact of the Financial Crisis and Policy Responses in Croatia	Nikola Bokan, Lovorka Grgurić, Ivo Krznar, Maroje Lang
W-24       April 2010       Offset Coefficients       Mrkalj         W-25       April 2010       Income and Price Elasticities of Croatian Trade – A Panel Data Approach       Vida Bobić         W-26       December 2010       Impact of External Shocks on Domestic Inflation and GDP       Ivo Krznar and Davor Ku         W-27       December 2010       The Central Bank as Crisis-Manager in Croatia – A Counterfactual Analysis       Tomislav Galac         W-28       January 2011       A Credit Market Disequilibrium Model And Periods of Credit Crunch       Ana Maria Čeh, Mirna Dur Krznar         W-29       November 2011       Identifying Recession and Expansion Periods in Croatia       Ivo Krznar         W-30       November 2011       Estimating Credit Migration Matrices with Aggregate Data – Bayesian Approach       Davor Kunovac	-23 Ap	pril 2010	Habit Persistence and International Comovements	Alexandre Dmitriev and Ivo Krznar
W-26       December 2010       Impact of External Shocks on Domestic Inflation and GDP       Ivo Krznar and Davor Ku         W-27       December 2010       The Central Bank as Crisis-Manager in Croatia – A Counterfactual Analysis       Tomislav Galac         W-28       January 2011       A Credit Market Disequilibrium Model And Periods of Credit Crunch       Ana Maria Čeh, Mirna Dut Krznar         W-29       November 2011       Identifying Recession and Expansion Periods in Croatia       Ivo Krznar         W-30       November 2011       Estimating Credit Migration Matrices with Aggregate Data – Bayesian Approach       Davor Kunovac	-24 Ap	pril 2010		Igor Ljubaj, Ana Martinis and Marko Mrkalj
W-27       December 2010       The Central Bank as Crisis-Manager in Croatia – A Counterfactual Analysis       Tomislav Galac         W-28       January 2011       A Credit Market Disequilibrium Model And Periods of Credit Crunch       Ana Maria Čeh, Mirna Dur Krznar         W-29       November 2011       Identifying Recession and Expansion Periods in Croatia       Ivo Krznar         W-30       November 2011       Estimating Credit Migration Matrices with Aggregate Data – Bayesian Approach       Davor Kunovac	-25 Ap	pril 2010	Income and Price Elasticities of Croatian Trade – A Panel Data Approach	Vida Bobić
W-28       January 2011       A Credit Market Disequilibrium Model And Periods of Credit Crunch       Ana Maria Čeh, Mirna Dur Krznar         W-29       November 2011       Identifying Recession and Expansion Periods in Croatia       Ivo Krznar         W-30       November 2011       Estimating Credit Migration Matrices with Aggregate Data – Bayesian Approach       Davor Kunovac	-26 De	ecember 2010	Impact of External Shocks on Domestic Inflation and GDP	Ivo Krznar and Davor Kunovac
W-28     January 2011     A Credit Market Disequilibrium Model And Periods of Credit Crunch     Krznar       W-29     November 2011     Identifying Recession and Expansion Periods in Croatia     Ivo Krznar       W-30     November 2011     Estimating Credit Migration Matrices with Aggregate Data – Bayesian Approach     Davor Kunovac	-27 De	ecember 2010	The Central Bank as Crisis-Manager in Croatia – A Counterfactual Analysis	Tomislav Galac
W-30 November 2011 Estimating Credit Migration Matrices with Aggregate Data – Bayesian Davor Kunovac	-28 Ja	anuary 2011	A Credit Market Disequilibrium Model And Periods of Credit Crunch	Ana Maria Čeh, Mirna Dumičić and Ivo Krznar
Approach Davor Kunovac	-29 No	ovember 2011	Identifying Recession and Expansion Periods in Croatia	Ivo Krznar
W-31 November 2011 An Analysis of the Domestic Inflation Rate Dynamics and the Phillips Curve Ivo Krznar	-30 No	ovember 2011		Davor Kunovac
	-31 No	ovember 2011	An Analysis of the Domestic Inflation Rate Dynamics and the Phillips Curve	Ivo Krznar
W-32 January 2012 Are Some Banks More Lenient in the Implementation of Placement Classification Rules?	-32 Ja	anuary 2012	•	Tomislav Ridzak
W-33 January 2012 Global Crisis and Credit Euroisation in Croatia Tomislav Galac	-33 Ja	anuary 2012	Global Crisis and Credit Euroisation in Croatia	Tomislav Galac
W-34 April 2012 Estimating the Impact of Monetary Policy on Household and Corporate Loans: a FAVEC Approach Igor Ljubaj	-34 Ap	pril 2012		Igor Ljubaj

No.	Date	Title	Author(s)
W-35	November 2012	Estimating Potential Output in the Republic of Croatia Using a Multivariate Filter	Nikola Bokan and Rafael Ravnik
W-36	March 2013	Pricing behaviour of Croatian Companies: results of a Firm survey and a Comparison with the eurozone	Andreja Pufnik and Davor Kunovac
W-37	April 2013	Financial Conditions and Economic Activity	Mirna Dumičić and Ivo Krznar
W-38	August 2013	The borrowing costs of selected countries of the European Union – the role of the spillover of external shocks	Davor Kunovac
W-39	September 2014	Nowcasting GDP Using Available Monthly Indicators	Davor Kunovac and Borna Špalat
W-40	June 2014	Short-term Forecasting of GDP under Structural Changes	Rafal Ravnik
W-41	December 2014	Financial Stress Indicators for Small, Open, Highly Euroised Countries – the Case of Croatia	Mirna Dumičić
W-42	September 2015	Determinants of Labour Cost Adjustment Strategies during the Crisis – Survey Evidence from Croatia	Marina Kunovac
W-43	September 2015	Financial Stability Indicators – the Case of Croatia	Mirna Dumičić
W-44	July 2015	Microeconomic Aspects of the Impact of the Global Crisis on the Growth of Non-financial Corporations in the Republic of Croatia	Tomislav Galac
W-45	January 2017	Delayed Credit Recovery in Croatia: Supply or Demand Driven?	Mirna Dumičić and Igor Ljubaj
W-46	January 2017	Exchange Rate Pass-Through in the Euro Area	Mariarosaria Comunale and Davor Kunovac
W-47	Febuary 2017	Are Sovereign Credit Ratings Overrated?	Davor Kunovac and Rafael Ravnik
W-48	March 2017	Effectiveness of Macroprudential Policies in Central and Eastern European Countries	Mirna Dumičić
W-49	April 2017	What is Driving Inflation and GDP in a Small European Economy: The Case of Croatia	Goran Jovičić and Davor Kunovac
W-50	June 2017	The Effects of Economic Integration on Croatian Merchandise Trade: A Gravity Model Study	Nina Ranilović
W-51	June 2017	Corporate Debt Overhang in Croatia: Micro Assessment and Macro Implications	Ana Martinis, Igor Ljubaj
W-52	July 2017	Structure of Capital Flows and Exchange Rate: The Case of Croatia	Maja Bukovšak, Gorana Lukinić Čardić, Nina Ranilović
W-53	September 2017	Coherence of Business Cycles and Economic Shocks between Croatia and Euro Area Member States	Karlo Kotarac, Davor Kunovac, Rafael Ravnik
W-54	January 2018	How Competitive is Croatia's Banking System? A Tale of Two Credit Booms and Two Crises	Evan Kraft and Ivan Huljak
W-55	June 2018	Financial Cycles in Euro Area Economies: A Cross-Country Perspective	Davor Kunovac, Martin Mandler, Michael Scharnagl
W-56	July 2018	Behavioural Model of Assessment of Probability of Default and the Rating of Non-Financial Corporations	Tomislav Grebenar

### Guidelines to authors

In its periodical publications *Working Papers, Surveys* and *Technical Papers*, the Croatian National Bank publishes scientific and scholarly papers of the Bank's employees and other associate contributors.

After the submission, the manuscripts shall be subject to peer review and classification by the Manuscript Review and Classification Committee. The authors shall be informed of the acceptance or rejection of their manuscript for publication within two months following the manuscript submission.

Manuscripts are submitted and published in Croatian and/ or English language.

Manuscripts submitted for publication should meet the following requirements:

Manuscripts should be submitted via e-mail or optical storage media (CD, DVD), accompanied by one printed paper copy. The acceptable text format is Word.

The first page of the manuscript should contain the article title, first and last name of the author and his/her academic degree, name of the institution with which the author is associated, author's co-workers, and the complete mailing address of the corresponding author to whom a copy of the manuscript with requests for corrections shall be sent.

Additional information, such as acknowledgments, should be incorporate in the text at the end of the introductory section.

The second page should contain the abstract and the key words. The abstract is required to be explicit, descriptive, written in third person, consisting of not more than 250 words (maximum 1500 characters). The abstract should be followed by maximum 5 key words.

A single line spacing and A4 paper size should be used. The text must not be formatted, apart from applying bold and italic script to certain parts of the text. Titles must be numerated and separated from the text by double-line spacing, without formatting.

Tables, figures and charts that are a constituent part of the

paper must be well laid out, containing: number, title, units of measurement, legend, data source, and footnotes. The footnotes referring to tables, figures and charts should be indicated by lower-case letters (a,b,c...) placed right below. When the tables, figures and charts are subsequently submitted, it is necessary to mark the places in the text where they should be inserted. They should be numbered in the same sequence as in the text and should be referred to in accordance with that numeration. If the tables and charts were previously inserted in the text from other programs, these databases in the Excel format should also be submitted (charts must contain the corresponding data series).

The preferred formats for illustrations are EPS or TIFF with explanations in 8 point Helvetica (Ariel, Swiss). The scanned illustration must have 300 dpi resolution for grey scale and full colour illustration, and 600 dpi for lineart (line drawings, diagrams, charts).

Formulae must be legible. Indices and superscript must be explicable. The symbols' meaning must be given following the equation where they are used for the first time. The equations in the text referred to by the author should be marked by a serial number in brackets closer to the right margin.

Notes at the foot of the page (footnotes) should by indicated by Arabic numerals in superscript. They should be brief and written in a smaller font than the rest of the text.

References cited in the text are listed at the last page of the manuscript in the alphabetical order, according to the authors' last names. References should also include data on the publisher, city and year of publishing.

Publishing Department maintains the right to send back for the author's revision the accepted manuscript and illustrations that do not meet the above stated requirements.

All contributors who wish to publish their papers are welcomed to do so by addressing them to the Publishing Department, following the above stated guidelines.

### The Croatian National Bank publications

#### Croatian National Bank - Annual Report

Regular annual publication surveying annual monetary and general economic developments as well as statistical data.

#### Croatian National Bank - Semi-annual Report

Regular semi-annual publication surveying semi-annual monetary and general economic developments and statistical data.

#### **Banks Bulletin**

Publication providing survey of data on banks.

#### Croatian National Bank - Bulletin

Regular monthly publication surveying monthly monetary and general economic developments and monetary statistics.

#### Croatian National Bank - Working Papers

Occasional publication containing shorter scientific papers written by the CNB employees and associate contributors.

#### Croatian National Bank - Surveys

Occasional publication containing scholarly papers written by the CNB employees and associate contributors.

#### Croatian National Bank - Technical Papers

Occasional publication containing papers of informative character written by CNB employees and associate contributors.

The Croatian National Bank also issues other publications such as, for example, numismatic issues, brochures, publications in other media (CD-ROM, DVD), books, monographs and papers of special interest to the CNB as well as proceedings of conferences organised or co-organised by the CNB, educational materials and other similar publications.

ISSN 1334-0131 (online)