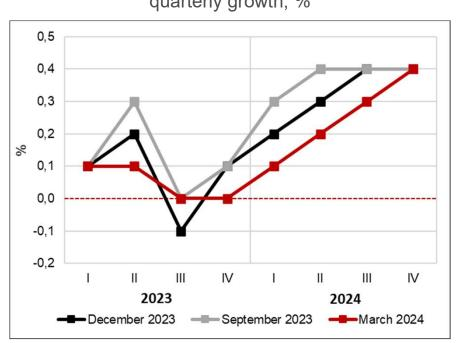


EUROSYSTEM

## Disinflation and Markets in the Euro-area: Where Do We Stand?

Boris Vujčić, Governor March 2024

# While recovery keeps being delayed, euro-area economy has so far proved more resilient than initially feared



Short term real GDP projections for EA quarterly growth, %

Source: ECB.

1,8 1,6 1,6 1,51,51,5 1,5 1,5 1.6 1,4 1,2 1,0 0.9 1,0 % 0.8 0.7 0.8 0,6 0.6 0,5 0,6

2024

■ June 2023 ■ September 2023 ■ December 2023 ■ March 2024

2025

2026

yoy growth, %

Long term real GDP forecast for EA

#### **CROATIAN NATIONAL BANK**

EUROSYSTEM

2

Source: ECB.

0.4

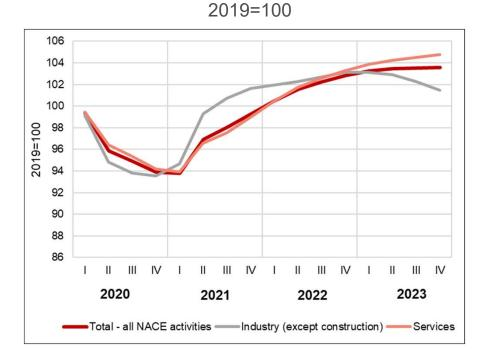
0.2

0.0

2023

## As outlook gradually improves, services activity stays ahead of manufacturing

Gross value added in EA

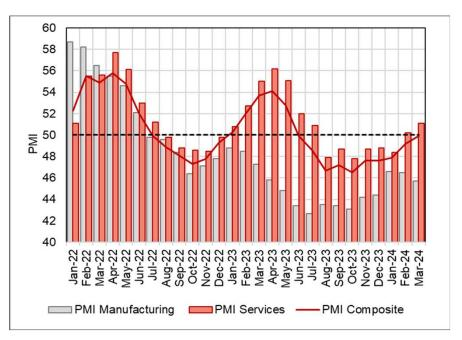


Source: Eurostat.

#### **CROATIAN NATIONAL BANK**

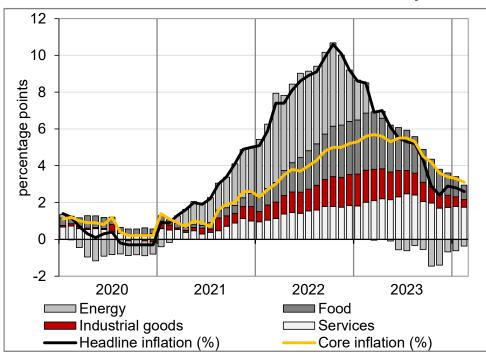
EUROSYSTEM

**EA Purchasing manager index** 

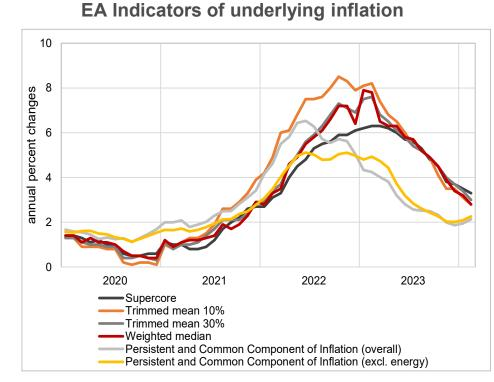


Note: PMI above 50 represents an expansion, while PMI under 50 represents a contraction relative to the previous month. Source: S&P Global.

## Headline inflation is coming down, but underlying pressures are still present



EA Inflation and contribution of main sub-components



Notes: Core inflation measured by the HICP excluding energy and food. Data up to February 2024. Source: Eurostat.

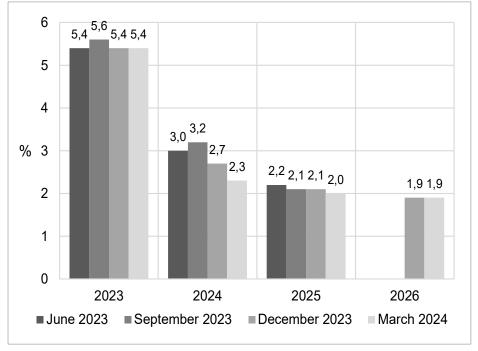
**CROATIAN NATIONAL BANK** 

EUROSYSTEM

Source: ECB.

## More benign short-term inflation outlook on the back of favourable recent developments

Inflation forecast for EA

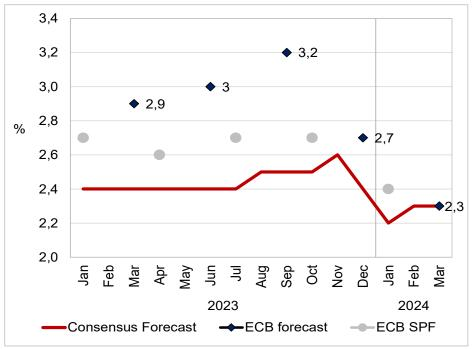


Source: ECB.

### CROATIAN NATIONAL BANK

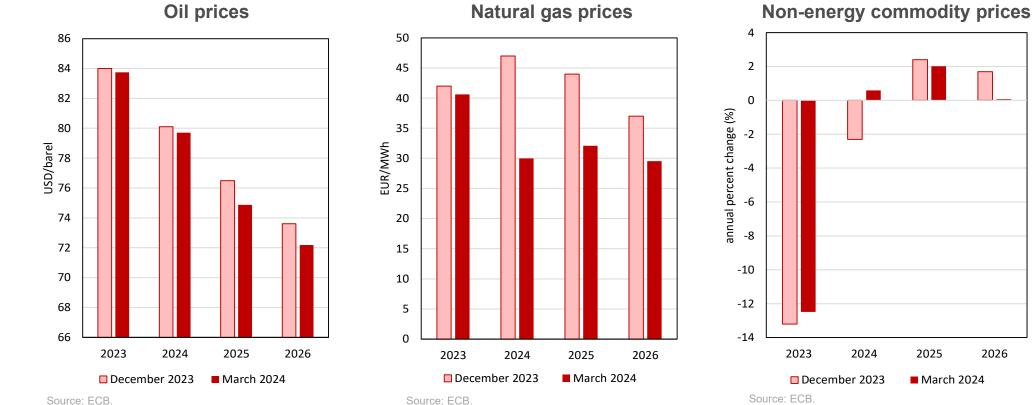
EUROSYSTEM

Inflation forecast for EA for 2024



Sources: CF; ECB.

### **Commodity prices have supported the disinflation process**



2024

2025

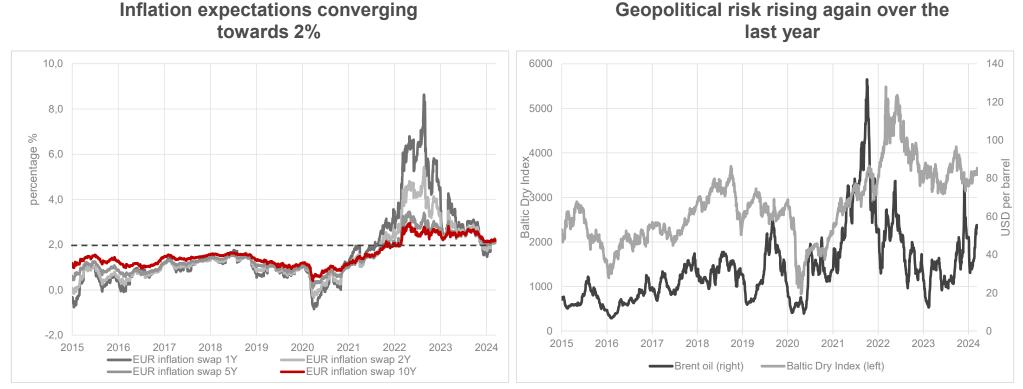
March 2024

2026

Source: ECB.



## Inflation expectations have re-anchored despite rising geopolitical tensions



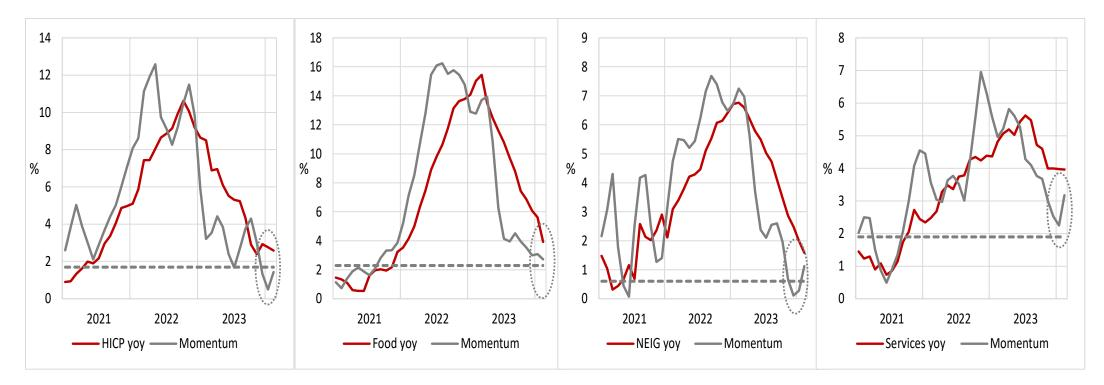
Source: Bloomberg.

Source: Bloomberg.

7

### **CROATIAN NATIONAL BANK**

## As inflation momentums gradually revert to long-term averages, services inflation remains elevated



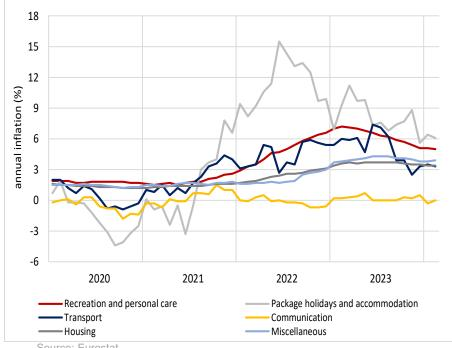
Notes: Momentum is defined as the quarterly rate of change on an annual level, calculated from the quarterly moving average of seasonally adjusted harmonised consumer price indices. The dotted line shows long-term average of momentum. Sources: Eurostat; ECB; CNB calculations.

**CROATIAN NATIONAL BANK** 

### Price developments in the services sector, especially in the labour-intensive services, warrant careful monitoring

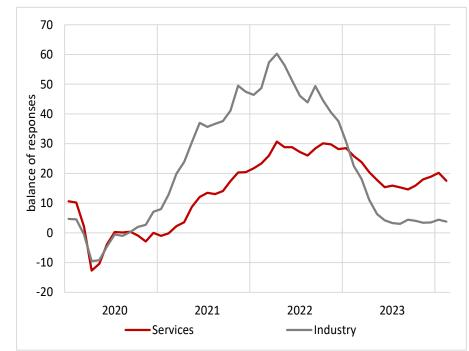
Services inflation, by components

**Businesses short-term inflation expectations** 





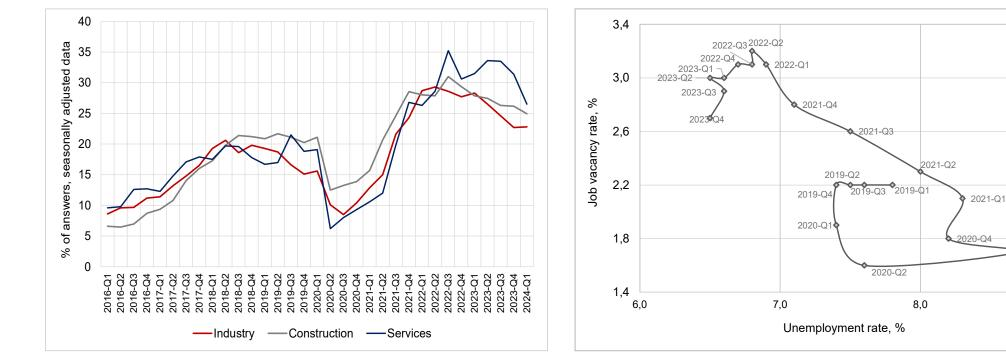
### **CROATIAN NATIONAL BANK**



Note: Businesses inflation expectations refer to three months ahead Source: EC.

## While unemployment remains low, there are signs of softening in the labour market ...

Labour as limiting factor in business activities



Note: The data refer to question: "What are currently the main limiting factors for your business?", from Business and consumer survey. Source: EC.

Source: Eurostat.

#### **CROATIAN NATIONAL BANK**

EUROSYSTEM

Beveridge curve

2020-Q3

9.0

### ... but high wage growth and weak productivity are strengthening labour cost pressures

Compensation per hour in EA and USA 10 14 Compensations per hour (2017=100), yoy% 12 8 10 6 ULC (2017=100), yoy% 8 4 6 2 4 2 0 0 -2 -2 -4 -4 -6 -6 2020-Q3 2021-Q2 2021-Q3 2022-Q3 2023-Q3 2018-Q2 2018-Q3 2020-Q2 2020-Q3 2020-Q4 2021-Q2 2021-Q3 2021-Q4 2022-Q1 2022-Q2 2022-Q3 2018-Q4 2019-Q2 2019-Q4 2020-Q1 2021-Q4 2022-Q2 2023-Q2 2023-Q4 2018-Q1 2018-Q4 2019-Q1 2021-Q1 2018-Q1 2019-Q1 2021-Q1 2022-Q1 2023-Q1 2020-Q1 2018-Q3 2019-Q3 2019-Q2 2019-Q3 2019-Q4 2022-Q4 2018-Q2 2020-Q2 2020-Q4 2022-Q4 -USA -EA -USA EA

Note: Data for EA refer to B-N activities, and for USA to nonfarm business sector. Sources: Eurostat; BLS.

#### **CROATIAN NATIONAL BANK**

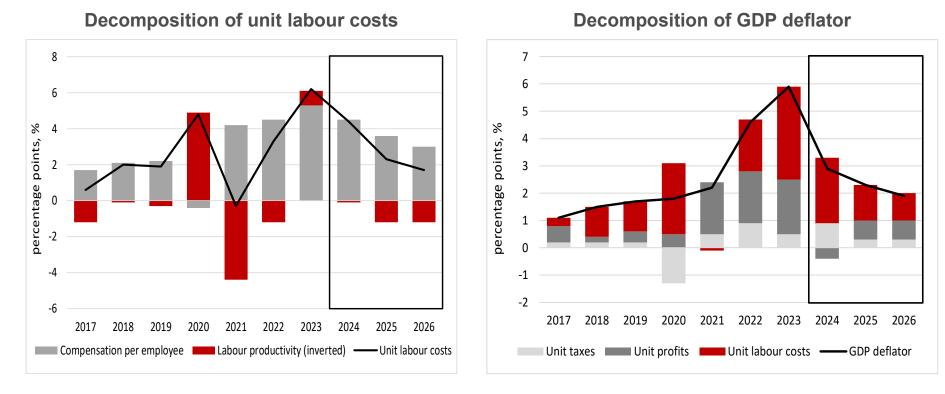
EUROSYSTEM

ULC in EA and USA



Note: Data for EA refer to B-N activities, and for USA to nonfarm business sector. Sources: Eurostat; BLS.

# Productivity pick-up and restrained profit margins are expected to strengthen disinflation while wage pressures gradually moderate



Source: ECB.

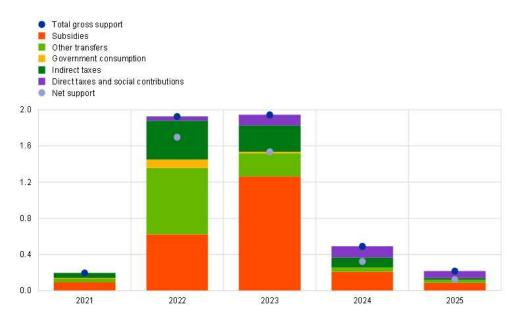
Source: ECB.

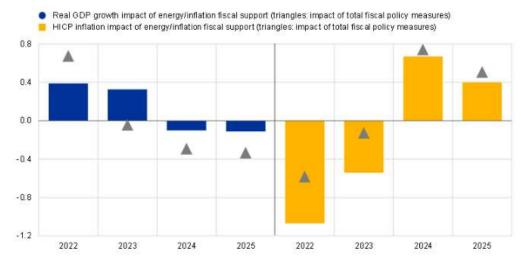
#### **CROATIAN NATIONAL BANK**

# Expected unwinding of fiscal measures in 2024 could somewhat hinder disinflationary process

Euro area discretionary fiscal measures in response to high inflation (in % of GDP)

Macroeconomic effects of euro area discretionary fiscal policy measures (p.p.)



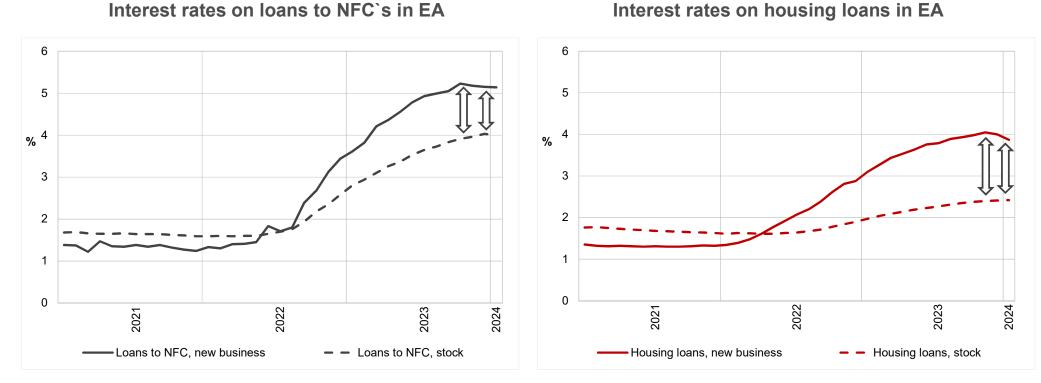


Source: ECB.

Source: ECB.

**CROATIAN NATIONAL BANK** 

## Monetary policy transmission is strong, near or even beyond peak effect on the real economy



Source: ECB.

Source: ECB.

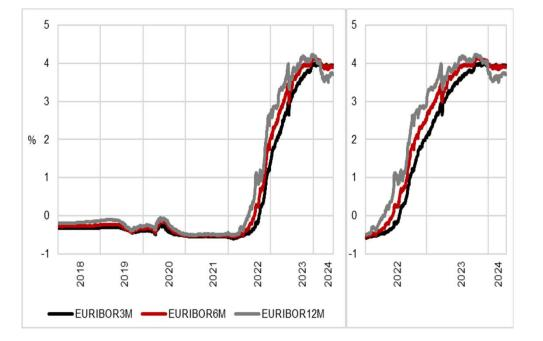
14

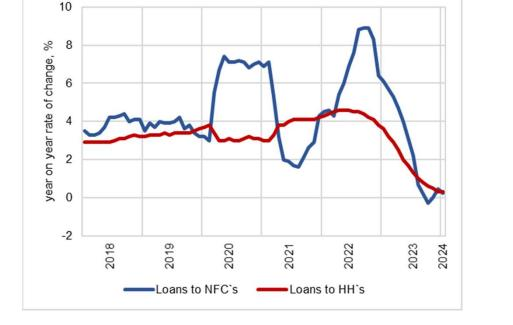
### **CROATIAN NATIONAL BANK**

## Euribor rates already transmitting expected cuts, while credit activity shows signs of stabilization

EURIBOR rates

Loans to NFC`s and HH`s in euroarea, annual growth rates





Source: Bloomberg.

Source: ECB.

**CROATIAN NATIONAL BANK** 

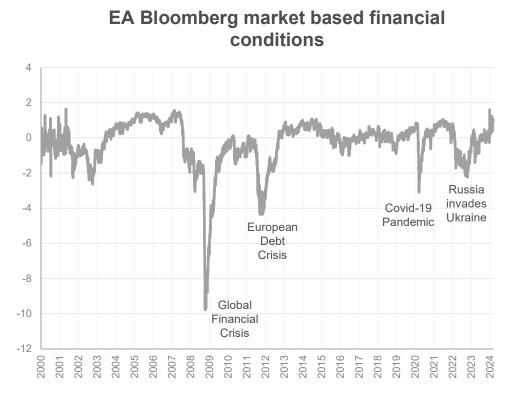
### EA financial conditions easing as equity prices surge, markets only now coming out from high volatility regime

2015

2016

2017

2018



Note: Positive value indicates accommodative financial conditions while negative value indicates tighter financial conditions. Index is a weighted average comprised from TED Spread, Euribor/OIS Spread, 10Y Bond Swap Spread, High Yield Europe Index, EuroStoxx Index, Dax Implied Volatility Index Source: Bloomberg.

**CROATIAN NATIONAL BANK** 

EUROSYSTEM

1 month 100% moneyness 16.00 14.00 12.00 10.00 10.00 10.00 10.00 10.00 10.00 10.00 10.00 10.00 10.00 10.00 10.00 10.00 10.00 10.00 10.00 10.00 10.00 10.00 10.00 10.00 10.00 10.00 10.00 10.00 10.00 10.00 10.00 10.00 10.00 10.00 10.00 10.00 10.00 10.00 10.00 10.00 10.00 10.00 10.00 10.00 10.00 10.00 10.00 10.00 10.00 10.00 10.00 10.00 10.00 10.00 10.00 10.00 10.00 10.00 10.00 10.00 10.00 10.00 10.00 10.00 10.00 10.00 10.00 10.00 10.00 10.00 10.00 10.00 10.00 10.00 10.00 10.00 10.00 10.00 10.00 10.00 10.00 10.00 10.00 10.00 10.00 10.00 10.00 10.00 10.00 10.00 10.00 10.00 10.00 10.00 10.00 10.00 10.00 10.00 10.00 10.00 10.00 10.00 10.00 10.00 10.00 10.00 10.00 10.00 10.00 10.00 10.00 10.00 10.00 10.00 10.00 10.00 10.00 10.00 10.00 10.00 10.00 10.00 10.00 10.00 10.00 10.00 10.00 10.00 10.00 10.00 10.00 10.00 10.00 10.00 10.00 10.00 10.00 10.00 10.00 10.00 10.00 10.00 10.00 10.00 10.00 10.00 10.00 10.00 10.00 10.00 10.00 10.00 10.00 10.00 10.00 10.00 10.00 10.00 10.00 10.00 10.00 10.00 10.00 10.00 10.00 10.00 10.00 10.00 10.00 10.00 10.00 10.00 10.00 10.00 10.00 10.00 10.00 10.00 10.00 10.00 10.00 10.00 10.00 10.00 10.00 10.00 10.00 10.00 10.00 10.00 10.00 10.00 10.00 10.00 10.00 10.00 10.00 10.00 10.00 10.00 10.00 10.00 10.00 10.00 10.00 10.00 10.00 10.00 10.00 10.00 10.00 10.00 10.00 10.00 10.00 10.00 10.00 10.00 10.00 10.00 10.00 10.00 10.00 10.00 10.00 10.00 10.00 10.00 10.00 10.00 10.00 10.00 10.00 10.00 10.00 10.00 10.00 10.00 10.00 10.00 10.00 10.00 10.00 10.00 10.00 10.00 10.00 10.00 10.00 10.00 10.00 10.00 10.00 10.00 10.00 10.00 10.00 10.00 10.00 10.00 10.00 10.00 10.00 10.00 10.00 10.00 10.00 10.00 10.00 10.00 10.00 10.00 10.00 10.00 10.00 10.00 10.00 10.00 10.00 10.00 10.00 10.00 10.00 10.00 10.00 10.00 10.00 10.00 10.00

**Bund implied volatility** 

Note: The chart captures options' implied volatility on 1 month Bund futures. An implied volatility is the volatility implied by the market price of an option based on the Black-Scholes model and is different from realized volatility. 100% moneyness indicates that an option is At The Money. Source: Bloomberg.

2020

2021

2022

2023

2024

2019

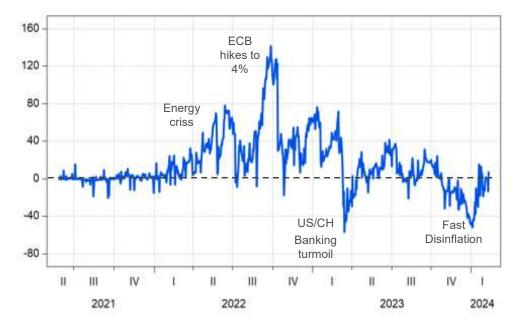
### ECB's timing of a cut is data dependent, market pricing and economist's projections are converging



difference (right) — ESTR OIS model (left) — ESTR median SMA survey (left)

Sources: Bloomberg, SMA survey.

### **ESTR expectations 6m ahead** SMA survey vs. Market pricing



Note: SMA survey projections for ESTR 6m ahead are subtracted from market pricing Sources: Bloomberg, SMA survey, CNB calculations.

### **CROATIAN NATIONAL BANK**



## Summary

- While recovery keeps being delayed, euro-area economy has so far proved more resilient than initially feared.
- Headline inflation is coming down as expected, but underlying pressures are still present.
- Services inflation, especially labour-intensive services inflation, warrants careful monitoring as wage growth remains strong.
- Productivity pick-up and restrained profit margins are expected to strengthen disinflation, while wage pressures gradually moderate.
- Unwinding of fiscal measures in 2024 could somewhat hinder disinflationary process.
- Inflation expectations well anchored, financial conditions are already easing due to market expectations of interest rate cuts.
- Start, as well as pace, of easing will continue to be data dependent.

HRVATSKA NARODNA BANKA EUROSUSTAV



## Thank you very much for your attention!

CROATIAN NATIONAL BANK EUROSYSTEM